

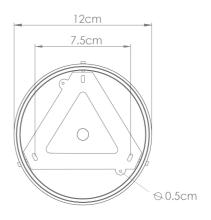
MLWL459ANTBRS **Antique Brass**



MATERIAL	Brass
HEIGHT	24cm 9.45"
WIDTH DIAMETER	31.5cm 12.4"
LENGTH PROJECTION	40cm 15.75"
WEIGHT	1.4KG 3.09lbs
LAMP HOLDER	E27 or E26 *
MAX WATTAGE	40W x 1
VOLTAGE	220/240v or 110/120v*
IP RATING	20
CLASS PROTECTION	I
SHADE CODE	
CABLE CHAIN BAR LENGT	n/a
CARLE TYPE	

Fixing Bracket MLWB17

* Fixing bracket may differ for UL wired products.











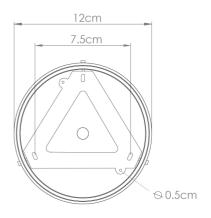
Antique Silver MLWL459ANTSLV



MATERIAL	Brass
HEIGHT	24cm 9.45"
WIDTH DIAMETER	31.5cm 12.4"
LENGTH PROJECTION	40cm 15.75"
WEIGHT	1.4KG 3.09lbs
LAMP HOLDER	E27 or E26 *
MAX WATTAGE	40W x 1
VOLTAGE	220/240v or 110/120v*
IP RATING	20
CLASS PROTECTION	1
SHADE CODE	
CABLE CHAIN BAR LENGT	n/a
CABLE TYPE	

Fixing Bracket MLWB17

* Fixing bracket may differ for UL wired products.













MLWL459PCMBK Matt Black



MATERIAL	Brass
HEIGHT	24cm 9.45"
WIDTH DIAMETER	31.5cm 12.4"
LENGTH PROJECTION	40cm 15.75"
WEIGHT	1.4KG 3.09lbs
LAMP HOLDER	E27 or E26 *
MAX WATTAGE	40W x 1
VOLTAGE	220/240v or 110/120v*
IP RATING	20
CLASS PROTECTION	1
SHADE CODE	
CABLE CHAIN BAR LENGT	n/a
CABLE TYPE	

Fixing Bracket MLWB17

* Fixing bracket may differ for UL wired products.











MLWL459POLBRS

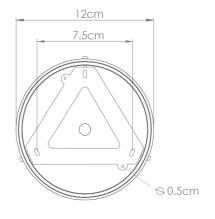
Polished Brass



MATERIAL	Brass
HEIGHT	24cm 9.45"
WIDTH DIAMETER	31.5cm 12.4"
LENGTH PROJECTION	40cm 15.75"
WEIGHT	1.4KG 3.09lbs
LAMP HOLDER	E27 or E26 *
MAX WATTAGE	40W x 1
VOLTAGE	220/240v or 110/120v*
IP RATING	20
CLASS PROTECTION	1
SHADE CODE	
CABLE CHAIN BAR LENGT	n/a
CABLE TYPE	

Fixing Bracket MLWB17

* Fixing bracket may differ for UL wired products.











MLWL459SATBRS Satin Brass



MATERIAL	Brass
HEIGHT	24cm 9.45"
WIDTH DIAMETER	31.5cm 12.4"
LENGTH PROJECTION	40cm 15.75"
WEIGHT	1.4KG 3.09lbs
LAMP HOLDER	E27 or E26 *
MAX WATTAGE	40W x 1
VOLTAGE	220/240v or 110/120v*
IP RATING	20
CLASS PROTECTION	ı
SHADE CODE	
CABLE CHAIN BAR LENGT	n/a
CABLE TYPE	

Fixing Bracket MLWB17

* Fixing bracket may differ for UL wired products.

