


MLP089ANTBRS **Antique Brass**





MATERIAL	Brass Glass
HEIGHT	28cm 11.02"
WIDTH DIAMETER	25cm 9.84"
LENGTH PROJECTION	n/a
WEIGHT	1.32KG 2.91lbs
LAMPHOLDER	E27 or E26
MAX WATTAGE	40W x 1
VOLTAGE	220/240v or 110/120v
IP RATING	20
CLASS PROTECTION	I
SHADE	GL044D
FLEX BAR CHAIN LENGT	100cm 40"
CABLE TYPE	MLCA010 2 Core Flat Brown PVC

Fixing Bracket MLROSE05HOOK | Antique Brass










Antique Silver MLP089ANTSLV





MATERIAL	Brass Glass
HEIGHT	28cm 11.02"
WIDTH DIAMETER	25cm 9.84"
LENGTH PROJECTION	n/a
WEIGHT	1.32KG 2.91lbs
LAMPHOLDER	E27 or E26
MAX WATTAGE	40W x 1
VOLTAGE	220/240v or 110/120v
IP RATING	20
CLASS PROTECTION	I
SHADE	GL044D
FLEX BAR CHAIN LENGT	100cm 40"
CABLE TYPE	MLCA014 2 Core Flat Clear PVC

Fixing Bracket MLROSE05HOOK | Antique Silver












MLP089POLBRS

Polished Brass





MATERIAL	Brass Glass
HEIGHT	28cm 11.02"
WIDTH DIAMETER	25cm 9.84"
LENGTH PROJECTION	n/a
WEIGHT	1.32KG 2.91lbs
LAMPHOLDER	E27 or E26
MAX WATTAGE	40W x 1
VOLTAGE	220/240v or 110/120v
IP RATING	20
CLASS PROTECTION	I
SHADE	GL044D
FLEX BAR CHAIN LENGT	100cm 40"
CABLE TYPE	MLCA038 2 Core Flat Gold PVC

Fixing Bracket MLROSE05HOOK | Polished Brass



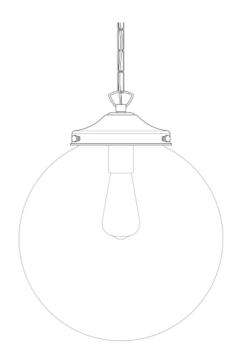






MLP089POLCHR **Polished Chrome**





MATERIAL	Brass Glass
HEIGHT	28cm 11.02"
WIDTH DIAMETER	25cm 9.84"
LENGTH PROJECTION	n/a
WEIGHT	1.32KG 2.91lbs
LAMPHOLDER	E27 or E26
MAX WATTAGE	40W x 1
VOLTAGE	220/240v or 110/120v
IP RATING	20
CLASS PROTECTION	I
SHADE	GL044D
FLEX BAR CHAIN LENGT	100cm 40"
CABLE TYPE	MLCA014 2 Core Flat Clear PVC

Fixing Bracket MLROSE05HOOK|Polished Chrome










MLP089SATBRS Satin Brass





MATERIAL	Brass Glass
HEIGHT	28cm 11.02"
WIDTH DIAMETER	25cm 9.84"
LENGTH PROJECTION	n/a
WEIGHT	1.32KG 2.91lbs
LAMPHOLDER	E27 or E26
MAX WATTAGE	40W x 1
VOLTAGE	220/240v or 110/120v
IP RATING	20
CLASS PROTECTION	I
SHADE	GL044D
FLEX BAR CHAIN LENGT	100cm 40"
CABLE TYPE	MLCA038 2 Core Flat Gold PVC

Fixing Bracket MLROSE05HOOK | Satin Brass










MLP089SATCHR Satin Chrome





MATERIAL	Brass Glass
HEIGHT	28cm 11.02"
WIDTH DIAMETER	25cm 9.84"
LENGTH PROJECTION	n/a
WEIGHT	1.32KG 2.91lbs
LAMPHOLDER	E27 or E26
MAX WATTAGE	40W x 1
VOLTAGE	220/240v or 110/120v
IP RATING	20
CLASS PROTECTION	1
SHADE	GL044D
FLEX BAR CHAIN LENGT	100cm 40"
CABLE TYPE	MLCA014 2 Core Flat Clear PVC

Fixing Bracket MLROSE05HOOK | Satin Chrome





