

MLBWL004ANTBRSCL

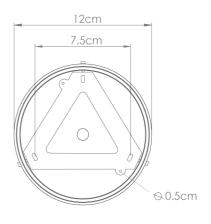
**Antique Brass** 





MATERIAL	Brass   Glass
HEIGHT	32.5cm   12.8"
WIDTH   DIAMETER	30cm   11.81"
LENGTH   PROJECTION	35cm   13.78"
WEIGHT	2.68KG   5.91lbs
LAMPHOLDER	E27 x 1
MAX WATTAGE	6.5W x 1
VOLTAGE	220/240v
IP RATING	65
CLASS PROTECTION	II
SHADE	GL025   GLWP01
FLEX   BAR   CHAIN LENGT	n/a
CABLE TYPE	-

#### Fixing Bracket MLWB17 | Antique Brass











MLBWL004ANTBRSOP

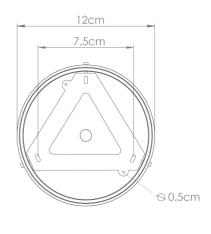
**Antique Brass** 





MATERIAL	Brass   Glass
HEIGHT	32.5cm   12.8"
WIDTH   DIAMETER	30cm   11.81"
LENGTH   PROJECTION	35cm   13.78"
WEIGHT	2.68KG   5.91lbs
LAMPHOLDER	E27 x 1
MAX WATTAGE	6.5W x 1
VOLTAGE	220/240v
IP RATING	65
CLASS PROTECTION	II
SHADE	GL025   GLWP02
FLEX   BAR   CHAIN LENGT	n/a
CABLE TYPE	-

Fixing Bracket MLWB17 | Antique Brass











MLBWL004ANTSLVCL

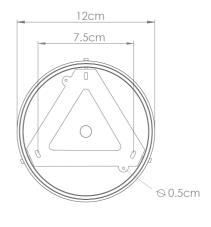
Antique Silver





MATERIAL	Brass   Glass
HEIGHT	32.5cm   12.8"
WIDTH   DIAMETER	30cm   11.81"
LENGTH   PROJECTION	35cm   13.78"
WEIGHT	2.68KG   5.91lbs
LAMPHOLDER	E27 x 1
MAX WATTAGE	6.5W x 1
VOLTAGE	220/240v
IP RATING	65
CLASS PROTECTION	П
SHADE	GL025   GLWP01
FLEX   BAR   CHAIN LENGT	n/a
CABLE TYPE	-

Fixing Bracket MLWB17 | Antique Silver











MLBWL004ANTSLVOP

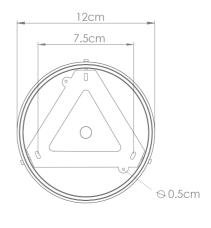
Antique Silver





MATERIAL	Brass   Glass
HEIGHT	32.5cm   12.8"
WIDTH   DIAMETER	30cm   11.81"
LENGTH   PROJECTION	35cm   13.78"
WEIGHT	2.68KG   5.91lbs
LAMPHOLDER	E27 x 1
MAX WATTAGE	6.5W x 1
VOLTAGE	220/240v
IP RATING	65
CLASS PROTECTION	II
SHADE	GL025   GLWP02
FLEX   BAR   CHAIN LENGT	n/a
CABLE TYPE	-

Fixing Bracket MLWB17 | Antique Silver











MLBWL004NATBRSCL

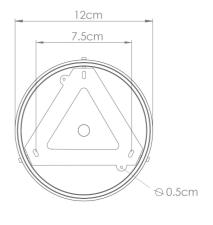
**Natural Brass** 





MATERIAL	Brass   Glass
HEIGHT	32.5cm   12.8"
WIDTH   DIAMETER	30cm   11.81"
LENGTH   PROJECTION	35cm   13.78"
WEIGHT	2.68KG   5.91lbs
LAMPHOLDER	E27 x 1
MAX WATTAGE	6.5W x 1
VOLTAGE	220/240v
IP RATING	65
CLASS PROTECTION	II
SHADE	GL025   GLWP01
FLEX   BAR   CHAIN LENGT	n/a
CABLE TYPE	-

Fixing Bracket MLWB17 | Natural Brass











MLBWL004NATBRSOP

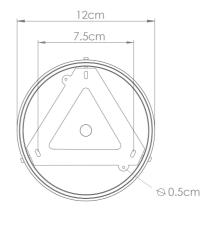
**Natural Brass** 





MATERIAL	Brass   Glass
HEIGHT	32.5cm   12.8"
WIDTH   DIAMETER	30cm   11.81"
LENGTH   PROJECTION	35cm   13.78"
WEIGHT	2.68KG   5.91lbs
LAMPHOLDER	E27 x 1
MAX WATTAGE	6.5W x 1
VOLTAGE	220/240v
IP RATING	65
CLASS PROTECTION	II
SHADE	GL025   GLWP02
FLEX   BAR   CHAIN LENGT	n/a
CABLE TYPE	-

Fixing Bracket MLWB17 | Natural Brass











MLBWL004PCMBKCL

Matt Black

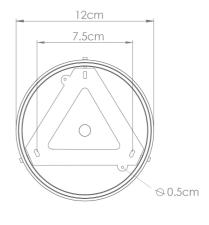






MATERIAL	Brass   Glass
HEIGHT	32.5cm   12.8"
WIDTH   DIAMETER	30cm   11.81"
LENGTH   PROJECTION	35cm   13.78"
WEIGHT	2.68KG   5.91lbs
LAMPHOLDER	E27 x 1
MAX WATTAGE	6.5W x 1
VOLTAGE	220/240v
IP RATING	65
CLASS PROTECTION	П
SHADE	GL025   GLWP01
FLEX   BAR   CHAIN LENGT	n/a
CABLE TYPE	-

#### Fixing Bracket MLWB17 | Matt Black











MLBWL004PCMBKOP

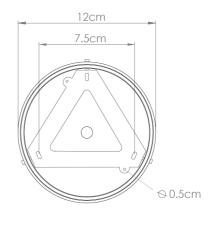
Matt Black





MATERIAL	Brass   Glass
HEIGHT	32.5cm   12.8"
WIDTH   DIAMETER	30cm   11.81"
LENGTH   PROJECTION	35cm   13.78"
WEIGHT	2.68KG   5.91lbs
LAMPHOLDER	E27 x 1
MAX WATTAGE	6.5W x 1
VOLTAGE	220/240v
IP RATING	65
CLASS PROTECTION	II
SHADE	GL025   GLWP02
FLEX   BAR   CHAIN LENGT	n/a
CABLE TYPE	-

Fixing Bracket MLWB17 | Matt Black











MLBWL004PCWTECL

White

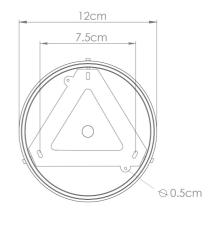






MATERIAL	Brass   Glass
HEIGHT	32.5cm   12.8"
WIDTH   DIAMETER	30cm   11.81"
LENGTH   PROJECTION	35cm   13.78"
WEIGHT	2.68KG   5.91lbs
LAMPHOLDER	E27 x 1
MAX WATTAGE	6.5W x 1
VOLTAGE	220/240v
IP RATING	65
CLASS PROTECTION	II
SHADE	GL025   GLWP01
FLEX   BAR   CHAIN LENGT	n/a
CABLE TYPE	-

#### Fixing Bracket MLWB17 | White











MLBWL004PCWTEOP

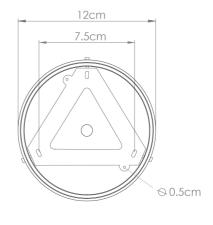
White





MATERIAL	Brass   Glass
HEIGHT	32.5cm   12.8"
WIDTH   DIAMETER	30cm   11.81"
LENGTH   PROJECTION	35cm   13.78"
WEIGHT	2.68KG   5.91lbs
LAMPHOLDER	E27 x 1
MAX WATTAGE	6.5W x 1
VOLTAGE	220/240v
IP RATING	65
CLASS PROTECTION	II
SHADE	GL025   GLWP02
FLEX   BAR   CHAIN LENGT	n/a
CABLE TYPE	-

#### Fixing Bracket MLWB17 | White











MLBWL004POLBRSCL

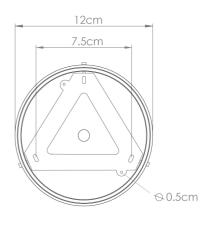
**Polished Brass** 





MATERIAL	Brass   Glass
HEIGHT	32.5cm   12.8"
WIDTH   DIAMETER	30cm   11.81"
LENGTH   PROJECTION	35cm   13.78"
WEIGHT	2.68KG   5.91lbs
LAMPHOLDER	E27 x 1
MAX WATTAGE	6.5W x 1
VOLTAGE	220/240v
IP RATING	65
CLASS PROTECTION	II
SHADE	GL025   GLWP01
FLEX   BAR   CHAIN LENGT	n/a
CABLE TYPE	

#### Fixing Bracket MLWB17 | Polished Brass











MLBWL004POLBRSOP

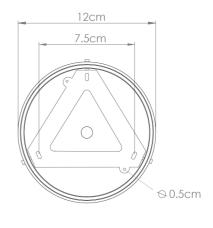
**Polished Brass** 





MATERIAL	Brass   Glass
HEIGHT	32.5cm   12.8"
WIDTH   DIAMETER	30cm   11.81"
LENGTH   PROJECTION	35cm   13.78"
WEIGHT	2.68KG   5.91lbs
LAMPHOLDER	E27 x 1
MAX WATTAGE	6.5W x 1
VOLTAGE	220/240v
IP RATING	65
CLASS PROTECTION	II
SHADE	GL025   GLWP02
FLEX   BAR   CHAIN LENGT	n/a
CABLE TYPE	-

#### Fixing Bracket MLWB17 | Polished Brass











#### MLBWL004SATBRSCL

Satin Brass








MATERIAL	Brass   Glass
HEIGHT	32.5cm   12.8"
WIDTH   DIAMETER	30cm   11.81"
LENGTH   PROJECTION	35cm   13.78"
WEIGHT	2.68KG   5.91lbs
LAMPHOLDER	E27 x 1
MAX WATTAGE	6.5W x 1
VOLTAGE	220/240v
IP RATING	65
CLASS PROTECTION	II
SHADE	GL025   GLWP01
FLEX   BAR   CHAIN LENGT	n/a
CABLE TYPE	-

#### Fixing Bracket MLWB17 | Satin Brass











MLBWL004SATBRSOP

Satin Brass





MATERIAL	Brass   Glass
HEIGHT	32.5cm   12.8"
WIDTH   DIAMETER	30cm   11.81"
LENGTH   PROJECTION	35cm   13.78"
WEIGHT	2.68KG   5.91lbs
LAMPHOLDER	E27 x 1
MAX WATTAGE	6.5W x 1
VOLTAGE	220/240v
IP RATING	65
CLASS PROTECTION	II
SHADE	GL025   GLWP02
FLEX   BAR   CHAIN LENGT	n/a
CABLE TYPE	-

#### Fixing Bracket MLWB17 | Satin Brass

