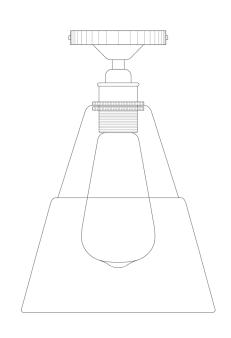


### MLCF15ANTBRS

### **Antique Brass**

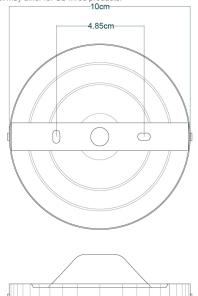




MATERIAL	Brass   Glass
HEIGHT	23cm   9.06"
WIDTH   DIAMETER	18cm   7.09"
LENGTH   PROJECTION	n/a
WEIGHT	0.7KG   1.54lbs
LAMP HOLDER	E27 or E26 *
MAX WATTAGE	40W x 1
VOLTAGE	220/240v or 110/120v *
IP RATING	20
CLASS PROTECTION	ı
SHADE CODE	GL146
CABLE   CHAIN   BAR LENGT	n/a
CABLE TYPE	-

### Fixing Bracket MLWB02 | Antique Brass

\* Fixing bracket may differ for UL wired products.





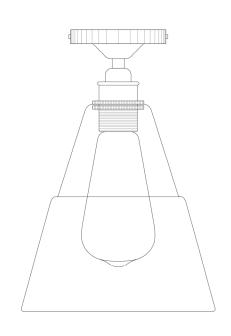
Product Notes





#### MLCF15ANTSLV Antique Silver

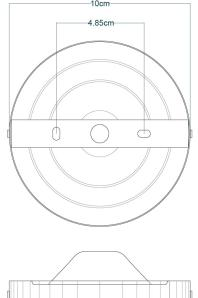




MATERIAL	Brass   Glass
HEIGHT	23cm   9.06"
WIDTH   DIAMETER	18cm   7.09"
LENGTH   PROJECTION	n/a
WEIGHT	0.7KG   1.54lbs
LAMP HOLDER	E27 or E26 *
MAX WATTAGE	40W x 1
VOLTAGE	220/240v or 110/120v *
IP RATING	20
CLASS PROTECTION	ı
SHADE CODE	GL146
CABLE   CHAIN   BAR LENGT	n/a
CABLE TYPE	-

### Fixing Bracket MLWB02 | Antique Silver

\* Fixing bracket may differ for UL wired products.







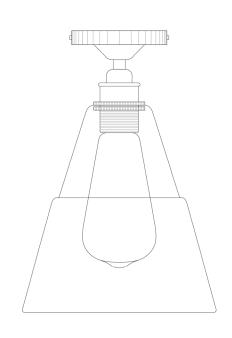




MLCF15POLBRS

**Polished Brass** 






MATERIAL	Brass   Glass
HEIGHT	23cm   9.06"
WIDTH   DIAMETER	18cm   7.09"
LENGTH   PROJECTION	n/a
WEIGHT	0.7KG   1.54lbs
LAMP HOLDER	E27 or E26 *
MAX WATTAGE	40W x 1
VOLTAGE	220/240v or 110/120v *
IP RATING	20
CLASS PROTECTION	I
SHADE CODE	GL146
CABLE   CHAIN   BAR LENGT	n/a
CABLE TYPE	-

### Fixing Bracket MLWB02 | Polished Brass

\* Fixing bracket may differ for UL wired products.





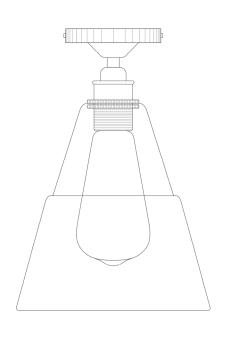




MLCF15POLCHR

**Polished Chrome** 

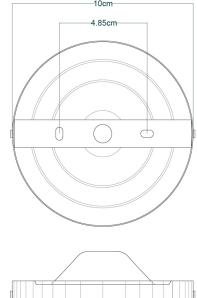




MATERIAL	Brass   Glass
HEIGHT	23cm   9.06"
WIDTH   DIAMETER	18cm   7.09"
LENGTH   PROJECTION	n/a
WEIGHT	0.7KG   1.54lbs
LAMP HOLDER	E27 or E26 *
MAX WATTAGE	40W x 1
VOLTAGE	220/240v or 110/120v *
IP RATING	20
CLASS PROTECTION	I
SHADE CODE	GL146
CABLE   CHAIN   BAR LENGT	n/a
CABLE TYPE	-

### Fixing Bracket MLWB02 | Polished Chrome

\* Fixing bracket may differ for UL wired products.






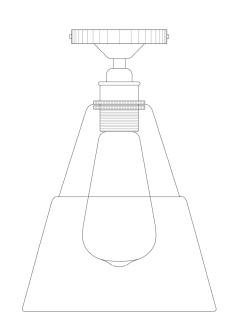




MLCF15POLCOP

**Polished Copper** 






MATERIAL	Brass   Copper   Glass
HEIGHT	23cm   9.06"
WIDTH   DIAMETER	18cm   7.09"
LENGTH   PROJECTION	n/a
WEIGHT	0.7KG   1.54lbs
LAMP HOLDER	E27 or E26 *
MAX WATTAGE	40W x 1
VOLTAGE	220/240v or 110/120v *
IP RATING	20
CLASS PROTECTION	ı
SHADE CODE	GL146
CABLE   CHAIN   BAR LENGT	n/a
CABLE TYPE	-

### Fixing Bracket MLWB02 | Copper

\* Fixing bracket may differ for UL wired products.





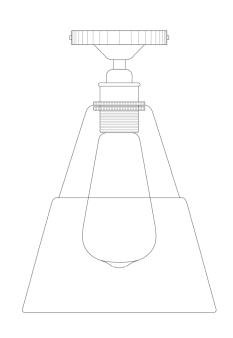






#### MLCF15SATBRS Satin Brass





MATERIAL	Brass   Glass
HEIGHT	23cm   9.06"
WIDTH   DIAMETER	18cm   7.09"
LENGTH   PROJECTION	n/a
WEIGHT	0.7KG   1.54lbs
LAMP HOLDER	E27 or E26 *
MAX WATTAGE	40W x 1
VOLTAGE	220/240v or 110/120v *
IP RATING	20
CLASS PROTECTION	1
SHADE CODE	GL146
CABLE   CHAIN   BAR LENGT	n/a
CABLE TYPE	-

### Fixing Bracket MLWB02 | Satin Brass

\* Fixing bracket may differ for UL wired products.

