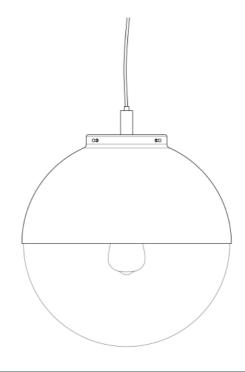


MLBP031ANTBRSCL

Antique Brass

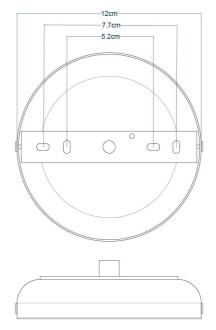






MATERIAL	Brass Glass
HEIGHT	32cm 12.6"
WIDTH DIAMETER	26cm 10.24"
LENGTH PROJECTION	n/a
WEIGHT	2.36KG 5.2lbs
LAMPHOLDER	E27 x 1
MAX WATTAGE	40W x 1
VOLTAGE	220/240v
IP RATING	44
CLASS PROTECTION	II
SHADE	GL135
FLEX BAR CHAIN LENGT	100cm 40"
CABLE TYPE	MLOCA001 2 Core Round Brown Braid Rubber

Fixing Bracket MLROSE31 | Antique Brass







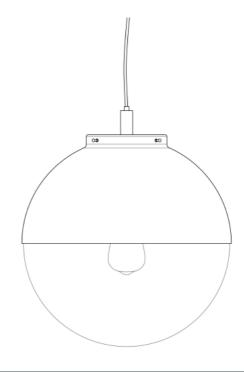


MLBP031ANTBRSOP

Antique Brass

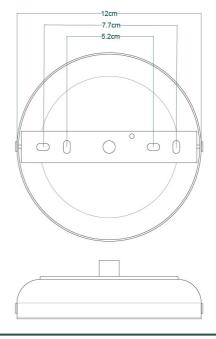






MATERIAL	Brass Glass
HEIGHT	32cm 12.6"
WIDTH DIAMETER	26cm 10.24"
LENGTH PROJECTION	n/a
WEIGHT	2.36KG 5.2lbs
LAMPHOLDER	E27 x 1
MAX WATTAGE	40W x 1
VOLTAGE	220/240v
IP RATING	44
CLASS PROTECTION	II
SHADE	GL044D
FLEX BAR CHAIN LENGT	100cm 40"
CABLE TYPE	MLOCA001 2 Core Round Brown Braid Rubber

Fixing Bracket MLROSE31 | Antique Brass







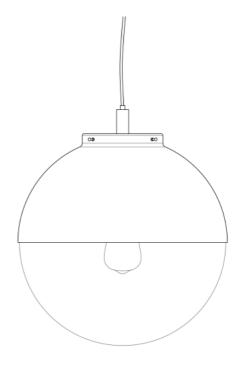


MLBP031ANTSLVCL

Antique Silver








MATERIAL	Brass Glass
HEIGHT	32cm 12.6"
WIDTH DIAMETER	26cm 10.24"
LENGTH PROJECTION	n/a
WEIGHT	2.36KG 5.2lbs
LAMPHOLDER	E27 x 1
MAX WATTAGE	40W x 1
VOLTAGE	220/240v
IP RATING	44
CLASS PROTECTION	II
SHADE	GL135
FLEX BAR CHAIN LENGT	100cm 40"
CABLE TYPE	MLOCA002 2 Core Round Black Braid Rubber

Fixing Bracket MLROSE31 | Antique Silver







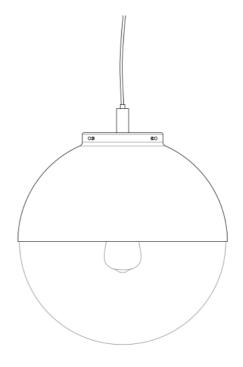


MLBP031ANTSLVOP

Antique Silver

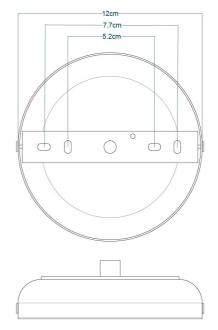






MATERIAL	Brass Glass
HEIGHT	32cm 12.6"
WIDTH DIAMETER	26cm 10.24"
LENGTH PROJECTION	n/a
WEIGHT	2.36KG 5.2lbs
LAMPHOLDER	E27 x 1
MAX WATTAGE	40W x 1
VOLTAGE	220/240v
IP RATING	44
CLASS PROTECTION	II
SHADE	GL044D
FLEX BAR CHAIN LENGT	100cm 40"
CABLE TYPE	MLOCA002 2 Core Round Black Braid Rubber

Fixing Bracket MLROSE31 | Antique Silver







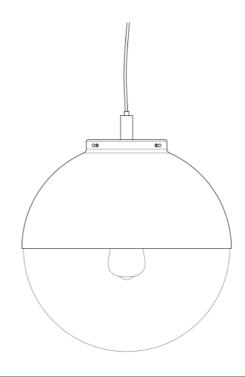


MLBP031NATBRSCL

Natural Brass








MATERIAL	Brass Glass
HEIGHT	32cm 12.6"
WIDTH DIAMETER	26cm 10.24"
LENGTH PROJECTION	n/a
WEIGHT	2.36KG 5.2lbs
LAMPHOLDER	E27 x 1
MAX WATTAGE	40W x 1
VOLTAGE	220/240v
IP RATING	44
CLASS PROTECTION	II
SHADE	GL135
FLEX BAR CHAIN LENGT	100cm 40"
CABLE TYPE	MLOCA002 2 Core Round Black Braid Rubber

Fixing Bracket MLROSE31 | Natural Brass









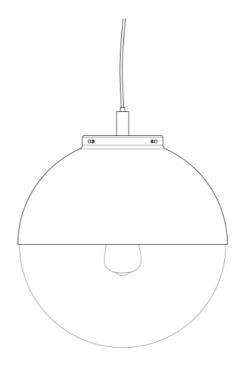


MLBP031NATBRSOP

Natural Brass








MATERIAL	Brass Glass
HEIGHT	32cm 12.6"
WIDTH DIAMETER	26cm 10.24"
LENGTH PROJECTION	n/a
WEIGHT	2.36KG 5.2lbs
LAMPHOLDER	E27 x 1
MAX WATTAGE	40W x 1
VOLTAGE	220/240v
IP RATING	44
CLASS PROTECTION	II
SHADE	GL044D
FLEX BAR CHAIN LENGT	100cm 40"
CABLE TYPE	MLOCA002 2 Core Round Black Braid Rubber

Fixing Bracket MLROSE31 | Natural Brass







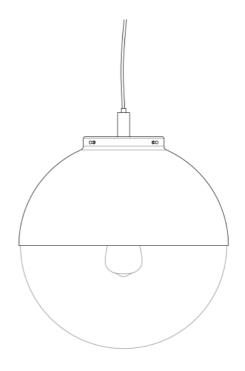


MLBP031POLBRSCL

Polished Brass

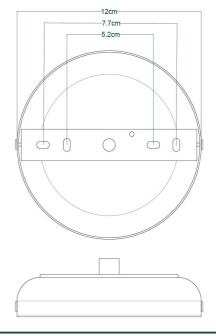






MATERIAL	Brass Glass
HEIGHT	32cm 12.6"
WIDTH DIAMETER	26cm 10.24"
LENGTH PROJECTION	n/a
WEIGHT	2.36KG 5.2lbs
LAMPHOLDER	E27 x 1
MAX WATTAGE	40W x 1
VOLTAGE	220/240v
IP RATING	44
CLASS PROTECTION	II
SHADE	GL135
FLEX BAR CHAIN LENGT	100cm 40"
CABLE TYPE	MLOCA002 2 Core Round Black Braid Rubber

Fixing Bracket MLROSE31 | Polished Brass







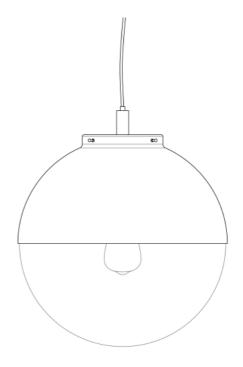


MLBP031POLBRSOP

Polished Brass

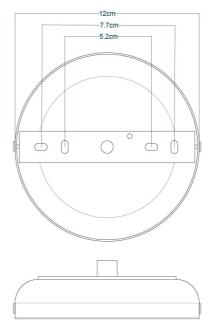






MATERIAL	Brass Glass
HEIGHT	32cm 12.6"
WIDTH DIAMETER	26cm 10.24"
LENGTH PROJECTION	n/a
WEIGHT	2.36KG 5.2lbs
LAMPHOLDER	E27 x 1
MAX WATTAGE	40W x 1
VOLTAGE	220/240v
IP RATING	44
CLASS PROTECTION	II
SHADE	GL044D
FLEX BAR CHAIN LENGT	100cm 40"
CABLE TYPE	MLOCA002 2 Core Round Black Braid Rubber

Fixing Bracket MLROSE31 | Polished Brass









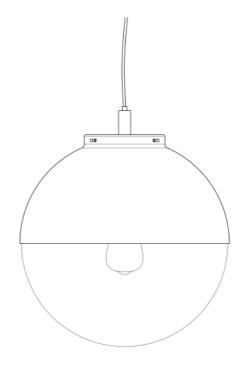


MLBP031SATBRSCL

Satin Brass








MATERIAL	Brass Glass
HEIGHT	32cm 12.6"
WIDTH DIAMETER	26cm 10.24"
LENGTH PROJECTION	n/a
WEIGHT	2.36KG 5.2lbs
LAMPHOLDER	E27 x 1
MAX WATTAGE	40W x 1
VOLTAGE	220/240v
IP RATING	44
CLASS PROTECTION	П
SHADE	GL135
FLEX BAR CHAIN LENGT	100cm 40"
CABLE TYPE	MLOCA002 2 Core Round Black Braid Rubber

Fixing Bracket MLROSE31 | Satin Brass







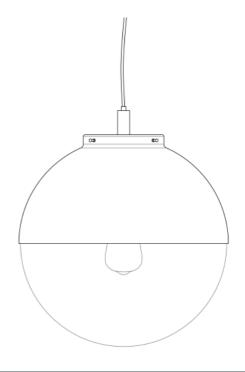


MLBP031SATBRSOP

Satin Brass







MATERIAL	Brass Glass
HEIGHT	32cm 12.6"
WIDTH DIAMETER	26cm 10.24"
LENGTH PROJECTION	n/a
WEIGHT	2.36KG 5.2lbs
LAMPHOLDER	E27 x 1
MAX WATTAGE	40W x 1
VOLTAGE	220/240v
IP RATING	44
CLASS PROTECTION	II
SHADE	GL044D
FLEX BAR CHAIN LENGT	100cm 40"
CABLE TYPE	MLOCA002 2 Core Round Black Braid Rubber

Fixing Bracket MLROSE31 | Satin Brass

