
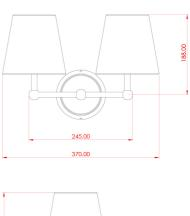


#### **Antique Brass** MLWL447ANTBRS

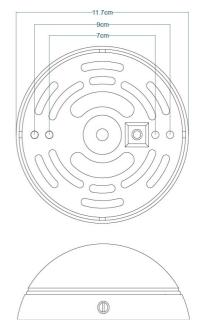






MATERIAL	Brass
HEIGHT	24.5cm   9.65"
WIDTH   DIAMETER	37cm   14.57"
LENGTH   PROJECTION	21.5cm   8.46"
WEIGHT	0.9KG   1.98lbs
LAMPHOLDER	E27 x 2
MAX WATTAGE	40W x 2
VOLTAGE	220/240v
IP RATING	20
CLASS PROTECTION	I
SHADE	MLFS012 x 2
FLEX   BAR   CHAIN LENGT	n/a
CABLE TYPE	-

Fixing Bracket MLWB11




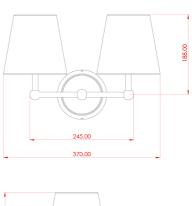


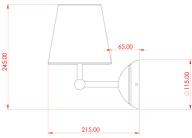




#### MLWL447ANTSLV Antique Silver

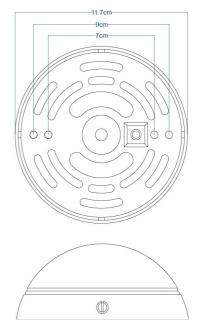






MATERIAL	Brass
HEIGHT	24.5cm   9.65"
WIDTH   DIAMETER	37cm   14.57"
LENGTH   PROJECTION	21.5cm   8.46"
WEIGHT	0.9KG   1.98lbs
LAMPHOLDER	E27 x 2
MAX WATTAGE	40W x 2
VOLTAGE	220/240v
IP RATING	20
CLASS PROTECTION	I
SHADE	MLFS012 x 2
FLEX   BAR   CHAIN LENGT	n/a
CABLE TYPE	-

Fixing Bracket MLWB11






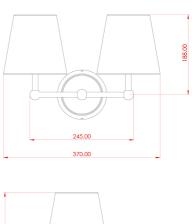






#### MLWL447PCMBK Matt Black

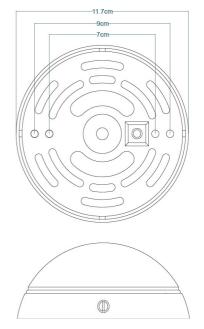






MATERIAL	Brass
HEIGHT	24.5cm   9.65"
WIDTH   DIAMETER	37cm   14.57"
LENGTH   PROJECTION	21.5cm   8.46"
WEIGHT	0.9KG   1.98lbs
LAMPHOLDER	E27 x 2
MAX WATTAGE	40W x 2
VOLTAGE	220/240v
IP RATING	20
CLASS PROTECTION	I
SHADE	MLFS012 x 2
FLEX   BAR   CHAIN LENGT	n/a
CABLE TYPE	-

Fixing Bracket MLWB11




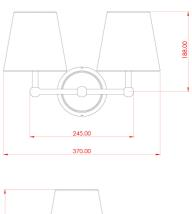






#### MLWL447POLBRS **Polished Brass**








MATERIAL	Brass
HEIGHT	24.5cm   9.65"
WIDTH   DIAMETER	37cm   14.57"
LENGTH   PROJECTION	21.5cm   8.46"
WEIGHT	0.9KG   1.98lbs
LAMPHOLDER	E27 x 2
MAX WATTAGE	40W x 2
VOLTAGE	220/240v
IP RATING	20
CLASS PROTECTION	I
SHADE	MLFS012 x 2
FLEX   BAR   CHAIN LENGT	n/a
CABLE TYPE	-

Fixing Bracket MLWB11




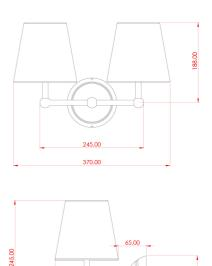






#### MLWL447SATBRS Satin Brass





215.00

MATERIAL	Brass
HEIGHT	24.5cm   9.65"
WIDTH   DIAMETER	37cm   14.57"
LENGTH   PROJECTION	21.5cm   8.46"
WEIGHT	0.9KG   1.98lbs
LAMPHOLDER	E27 x 2
MAX WATTAGE	40W x 2
VOLTAGE	220/240v
IP RATING	20
CLASS PROTECTION	I
SHADE	MLFS012 x 2
FLEX   BAR   CHAIN LENGT	n/a
CABLE TYPE	•

### Fixing Bracket MLWB11

