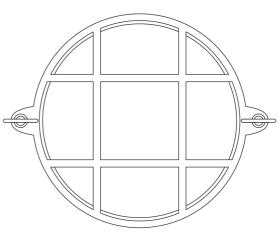


MLWL216ANTBRS

**Antique Brass** 







MATERIAL	Brass   Glass
HEIGHT	16cm   6.3"
WIDTH   DIAMETER	16cm   6.3"
LENGTH   PROJECTION	7cm   2.76"
WEIGHT	0.92KG   2.03lbs
LAMP HOLDER	E14 or E12 *
MAX WATTAGE	40W x 1
VOLTAGE	220/240v or 110/120v*
IP RATING	54
CLASS PROTECTION	II
SHADE CODE	-
CABLE   CHAIN   BAR LENGT	n/a
CABLE TYPE	-

### Fixing Bracket -

\* Fixing bracket may differ for UL wired products.



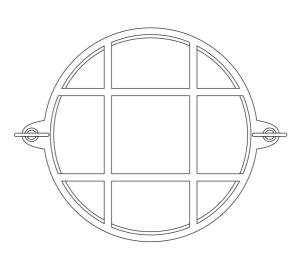




Antique Silver MLWL216ANTSLV







MATERIAL	Brass   Glass
HEIGHT	16cm   6.3"
WIDTH   DIAMETER	16cm   6.3"
LENGTH   PROJECTION	7cm   2.76"
WEIGHT	0.92KG   2.03lbs
LAMP HOLDER	E14 or E12 *
MAX WATTAGE	40W x 1
VOLTAGE	220/240v or 110/120v*
IP RATING	54
CLASS PROTECTION	T
SHADE CODE	-
CABLE   CHAIN   BAR LENGT	n/a
CABLE TYPE	-

### Fixing Bracket -

\* Fixing bracket may differ for UL wired products.








MLWL216NATBRS

**Natural Brass** 







MATERIAL	Brass
HEIGHT	23cm   9.06"
WIDTH   DIAMETER	30cm   11.81"
LENGTH   PROJECTION	18cm   7.09"
WEIGHT	0KG   0lbs
LAMP HOLDER	E27 or E26 *
MAX WATTAGE	6.5W x 1
VOLTAGE	220/240v or 110/120v*
IP RATING	65
CLASS PROTECTION	I
SHADE CODE	
CABLE   CHAIN   BAR LENGT	n/a
CABLE TYPE	

### Fixing Bracket MLROSE05

\* Fixing bracket may differ for UL wired products.





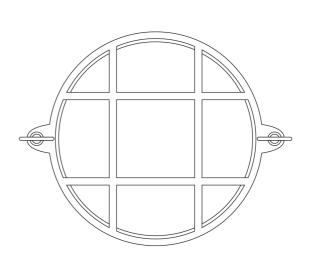


## MLWL216RAWBRS

Raw Brass







MATERIAL	Brass   Glass
HEIGHT	16cm   6.3"
WIDTH   DIAMETER	16cm   6.3"
LENGTH   PROJECTION	7cm   2.76"
WEIGHT	0.92KG   2.03lbs
LAMP HOLDER	E14 or E12 *
MAX WATTAGE	40W x 1
VOLTAGE	220/240v or 110/120v*
IP RATING	54
CLASS PROTECTION	1
SHADE CODE	-
CABLE   CHAIN   BAR LENGT	n/a
CABLE TYPE	-

### Fixing Bracket -

\* Fixing bracket may differ for UL wired products.



