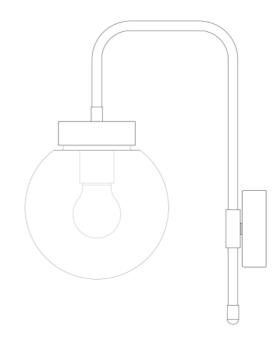


MLWL410ANTBRSCL **Antique Brass**

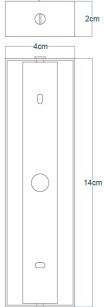




MATERIAL	Brass Glass
HEIGHT	37.5cm 14.76"
WIDTH DIAMETER	15cm 5.91"
LENGTH PROJECTION	25cm 9.84"
WEIGHT	1KG 2.2lbs
LAMPHOLDER	E27 or E26
MAX WATTAGE	40W x 1
VOLTAGE	220/240v or 110/120v
IP RATING	20
CLASS PROTECTION	1
SHADE	GL166
FLEX BAR CHAIN LENGT	n/a
CABLE TYPE	

Fixing Bracket MLWB06 | Antique Brass

*For UL wired lights, fixing bracket may differ



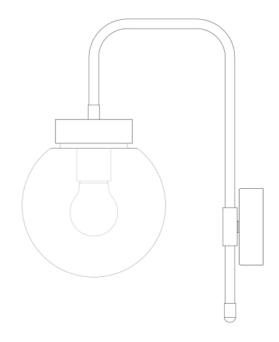






MLWL410ANTBRSOP **Antique Brass**

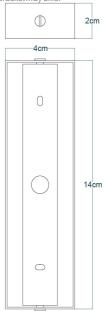




MATERIAL	Brass Glass
HEIGHT	37.5cm 14.76"
WIDTH DIAMETER	15cm 5.91"
LENGTH PROJECTION	25cm 9.84"
WEIGHT	1KG 2.2lbs
LAMPHOLDER	E27 or E26
MAX WATTAGE	40W x 1
VOLTAGE	220/240v or 110/120v
IP RATING	20
CLASS PROTECTION	I
SHADE	GL167
FLEX BAR CHAIN LENGT	n/a
CABLE TYPE	

Fixing Bracket MLWB06 | Antique Brass

*For UL wired lights, fixing bracket may differ



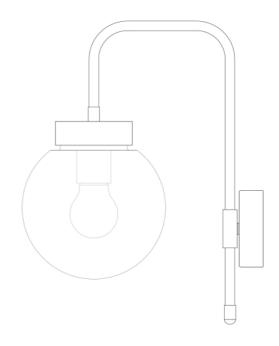






Antique Silver MLWL410ANTSLVCL

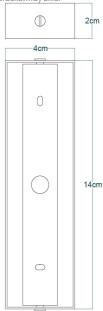




MATERIAL	Brass Glass
HEIGHT	37.5cm 14.76"
WIDTH DIAMETER	15cm 5.91"
LENGTH PROJECTION	25cm 9.84"
WEIGHT	1KG 2.2lbs
LAMPHOLDER	E27 or E26
MAX WATTAGE	40W x 1
VOLTAGE	220/240v or 110/120v
IP RATING	20
CLASS PROTECTION	T
SHADE	GL166
FLEX BAR CHAIN LENGT	n/a
CABLE TYPE	-

Fixing Bracket MLWB06 | Antique Silver

*For UL wired lights, fixing bracket may differ



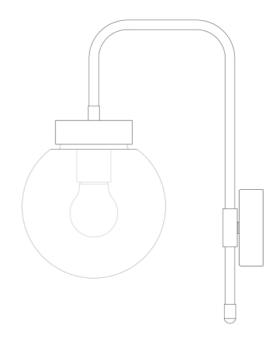






Antique Silver MLWL410ANTSLVOP

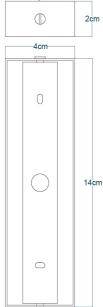




MATERIAL	Brass Glass
HEIGHT	37.5cm 14.76"
WIDTH DIAMETER	15cm 5.91"
LENGTH PROJECTION	25cm 9.84"
WEIGHT	1KG 2.2lbs
LAMPHOLDER	E27 or E26
MAX WATTAGE	40W x 1
VOLTAGE	220/240v or 110/120v
IP RATING	20
CLASS PROTECTION	I
SHADE	GL167
FLEX BAR CHAIN LENGT	n/a
CABLE TYPE	-

Fixing Bracket MLWB06 | Antique Silver

*For UL wired lights, fixing bracket may differ





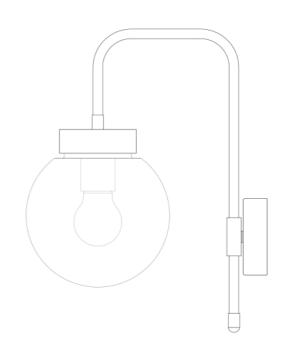




MLWL410POLBRSCL

Polished Brass






MATERIAL	Brass Glass
HEIGHT	37.5cm 14.76"
WIDTH DIAMETER	15cm 5.91"
LENGTH PROJECTION	25cm 9.84"
WEIGHT	1KG 2.2lbs
LAMPHOLDER	E27 or E26
MAX WATTAGE	40W x 1
VOLTAGE	220/240v or 110/120v
IP RATING	20
CLASS PROTECTION	I
SHADE	GL166
FLEX BAR CHAIN LENGT	n/a
CABLE TYPE	

Fixing Bracket MLWB06 | Polished Brass

*For UL wired lights, fixing bracket may differ





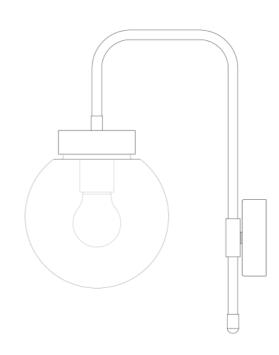




MLWL410POLBRSOP

Polished Brass






MATERIAL	Brass Glass
HEIGHT	37.5cm 14.76"
WIDTH DIAMETER	15cm 5.91"
LENGTH PROJECTION	25cm 9.84"
WEIGHT	1KG 2.2lbs
LAMPHOLDER	E27 or E26
MAX WATTAGE	40W x 1
VOLTAGE	220/240v or 110/120v
IP RATING	20
CLASS PROTECTION	ı
SHADE	GL167
FLEX BAR CHAIN LENGT	n/a
CABLE TYPE	-

Fixing Bracket MLWB06 | Polished Brass

*For UL wired lights, fixing bracket may differ



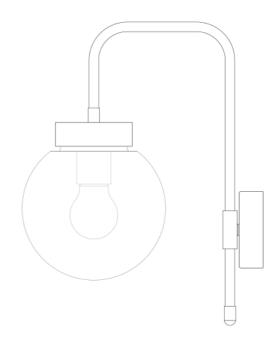






MLWL410SATBRSCL Satin Brass

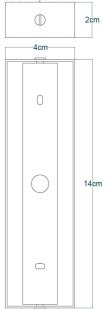




MATERIAL	Brass Glass
HEIGHT	37.5cm 14.76"
WIDTH DIAMETER	15cm 5.91"
LENGTH PROJECTION	25cm 9.84"
WEIGHT	1KG 2.2lbs
LAMPHOLDER	E27 or E26
MAX WATTAGE	40W x 1
VOLTAGE	220/240v or 110/120v
IP RATING	20
CLASS PROTECTION	l .
SHADE	GL166
FLEX BAR CHAIN LENGT	n/a
CABLE TYPE	-

Fixing Bracket MLWB06 | Satin Brass

*For UL wired lights, fixing bracket may differ










MLWL410SATBRSOP Satin Brass





MATERIAL	Brass Glass
HEIGHT	37.5cm 14.76"
WIDTH DIAMETER	15cm 5.91"
LENGTH PROJECTION	25cm 9.84"
WEIGHT	1KG 2.2lbs
LAMPHOLDER	E27 or E26
MAX WATTAGE	40W x 1
VOLTAGE	220/240v or 110/120v
IP RATING	20
CLASS PROTECTION	T
SHADE	GL167
FLEX BAR CHAIN LENGT	n/a
CABLE TYPE	-

Fixing Bracket MLWB06 | Satin Brass

*For UL wired lights, fixing bracket may differ

