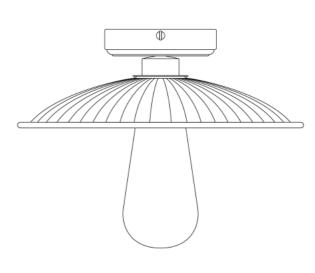


MLBCF007ANTBRSCL

Antique Brass



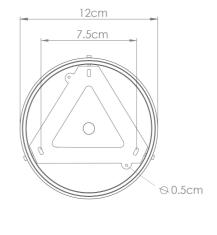




MATERIAL	Brass Glass
HEIGHT	24cm 9.45"
WIDTH DIAMETER	30cm 11.81"
LENGTH PROJECTION	n/a
WEIGHT	1.88KG 4.14lbs
LAMP HOLDER	E27 or E26 *
MAX WATTAGE	6.5W x 1
VOLTAGE	220/240v or 110/120v*
IP RATING	65
CLASS PROTECTION	II
SHADE CODE	GL133 GLWP01
CABLE CHAIN BAR LENGT	n/a
CABLE TYPE	-

Fixing Bracket MLWB17 | Antique Brass

* Fixing bracket may differ for UL wired products.









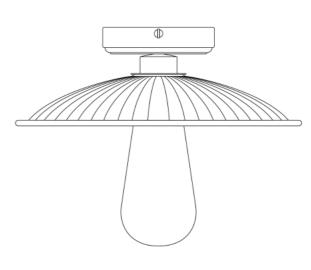


MLBCF007ANTBRSOP

Antique Brass







MATERIAL	Brass Glass
HEIGHT	24cm 9.45"
WIDTH DIAMETER	30cm 11.81"
LENGTH PROJECTION	n/a
WEIGHT	1.88KG 4.14lbs
LAMP HOLDER	E27 or E26 *
MAX WATTAGE	6.5W x 1
VOLTAGE	220/240v or 110/120v*
IP RATING	65
CLASS PROTECTION	II
SHADE CODE	GL133 GLWP02
CABLE CHAIN BAR LENGT	n/a
CABLE TYPE	-

Fixing Bracket MLWB17 | Antique Brass

* Fixing bracket may differ for UL wired products.









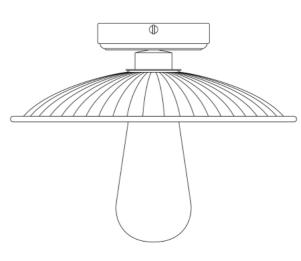


MLBCF007ANTSLVCL

Antique Silver



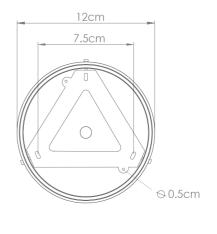




MATERIAL	Brass Glass
HEIGHT	24cm 9.45"
WIDTH DIAMETER	30cm 11.81"
LENGTH PROJECTION	n/a
WEIGHT	1.88KG 4.14lbs
LAMP HOLDER	E27 or E26 *
MAX WATTAGE	6.5W x 1
VOLTAGE	220/240v or 110/120v*
IP RATING	65
CLASS PROTECTION	II
SHADE CODE	GL133 GLWP01
CABLE CHAIN BAR LENGT	n/a
CABLE TYPE	-

Fixing Bracket MLWB17 | Antique Silver

* Fixing bracket may differ for UL wired products.









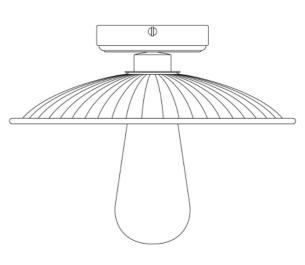


MLBCF007ANTSLVOP

Antique Silver



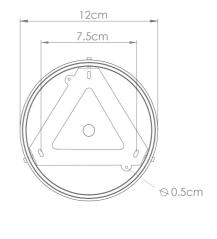




MATERIAL	Brass Glass
HEIGHT	24cm 9.45"
WIDTH DIAMETER	30cm 11.81"
LENGTH PROJECTION	n/a
WEIGHT	1.88KG 4.14lbs
LAMP HOLDER	E27 or E26 *
MAX WATTAGE	6.5W x 1
VOLTAGE	220/240v or 110/120v*
IP RATING	65
CLASS PROTECTION	II
SHADE CODE	GL133 GLWP02
CABLE CHAIN BAR LENGT	n/a
CABLE TYPE	

Fixing Bracket MLWB17 | Antique Silver

* Fixing bracket may differ for UL wired products.









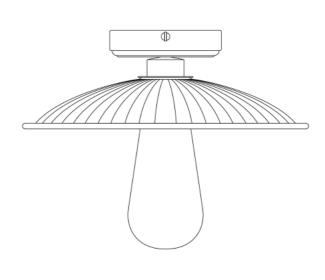


MLBCF007NATBRSCL

Natural Brass



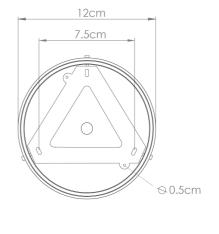




MATERIAL	Brass Glass
HEIGHT	24cm 9.45"
WIDTH DIAMETER	30cm 11.81"
LENGTH PROJECTION	n/a
WEIGHT	1.88KG 4.14lbs
LAMP HOLDER	E27 or E26 *
MAX WATTAGE	6.5W x 1
VOLTAGE	220/240v or 110/120v*
IP RATING	65
CLASS PROTECTION	II
SHADE CODE	GL133 GLWP01
CABLE CHAIN BAR LENGT	n/a
CABLE TYPE	-

Fixing Bracket MLWB17 | Natural Brass

* Fixing bracket may differ for UL wired products.












MLBCF007NATBRSOP

Natural Brass



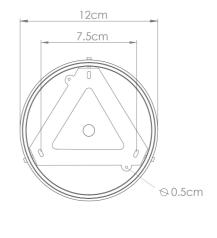




MATERIAL	Brass Glass
HEIGHT	24cm 9.45"
WIDTH DIAMETER	30cm 11.81"
LENGTH PROJECTION	n/a
WEIGHT	1.88KG 4.14lbs
LAMP HOLDER	E27 or E26 *
MAX WATTAGE	6.5W x 1
VOLTAGE	220/240v or 110/120v*
IP RATING	65
CLASS PROTECTION	П
SHADE CODE	GL133 GLWP02
CABLE CHAIN BAR LENGT	n/a
CABLE TYPE	-

Fixing Bracket MLWB17 | Natural Brass

* Fixing bracket may differ for UL wired products.









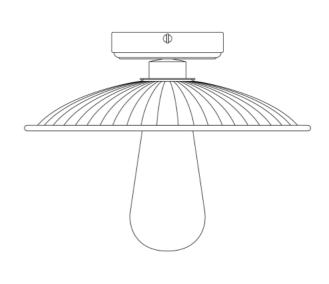


MLBCF007PCMBKCL

Matt Black



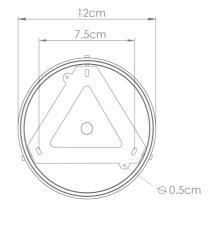




MATERIAL	Brass Glass
HEIGHT	24cm 9.45"
WIDTH DIAMETER	30cm 11.81"
LENGTH PROJECTION	n/a
WEIGHT	1.88KG 4.14lbs
LAMP HOLDER	E27 or E26 *
MAX WATTAGE	6.5W x 1
VOLTAGE	220/240v or 110/120v *
IP RATING	65
CLASS PROTECTION	П
SHADE CODE	GL133 GLWP01
CABLE CHAIN BAR LENGT	n/a
CABLE TYPE	-

Fixing Bracket MLWB17 | Matt Black

* Fixing bracket may differ for UL wired products.












MLBCF007PCMBKOP

Matt Black








MATERIAL	Brass Glass
HEIGHT	24cm 9.45"
WIDTH DIAMETER	30cm 11.81"
LENGTH PROJECTION	n/a
WEIGHT	1.88KG 4.14lbs
LAMP HOLDER	E27 or E26 *
MAX WATTAGE	6.5W x 1
VOLTAGE	220/240v or 110/120v *
IP RATING	65
CLASS PROTECTION	П
SHADE CODE	GL133 GLWP02
CABLE CHAIN BAR LENGT	n/a
CABLE TYPE	-

Fixing Bracket MLWB17 | Matt Black

* Fixing bracket may differ for UL wired products.









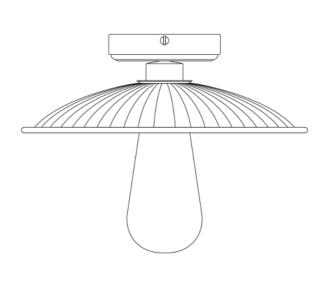


MLBCF007PCWTECL

White








MATERIAL	Brass Glass
HEIGHT	24cm 9.45"
WIDTH DIAMETER	30cm 11.81"
LENGTH PROJECTION	n/a
WEIGHT	1.88KG 4.14lbs
LAMP HOLDER	E27 or E26 *
MAX WATTAGE	6.5W x 1
VOLTAGE	220/240v or 110/120v *
IP RATING	65
CLASS PROTECTION	II
SHADE CODE	GL133 GLWP01
CABLE CHAIN BAR LENGT	n/a
CABLE TYPE	

Fixing Bracket MLWB17 | White

* Fixing bracket may differ for UL wired products.









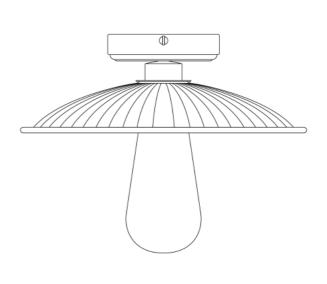


MLBCF007PCWTEOP









MATERIAL	Brass Glass
HEIGHT	24cm 9.45"
WIDTH DIAMETER	30cm 11.81"
LENGTH PROJECTION	n/a
WEIGHT	1.88KG 4.14lbs
LAMP HOLDER	E27 or E26 *
MAX WATTAGE	6.5W x 1
VOLTAGE	220/240v or 110/120v *
IP RATING	65
CLASS PROTECTION	II
SHADE CODE	GL133 GLWP02
CABLE CHAIN BAR LENGT	n/a
CABLE TYPE	

Fixing Bracket MLWB17 | White

* Fixing bracket may differ for UL wired products.









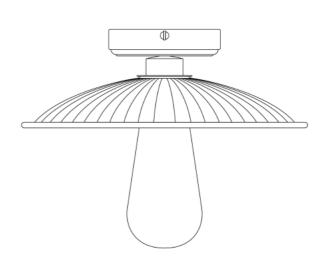


MLBCF007POLBRSCL

Polished Brass



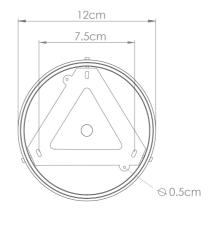




MATERIAL	Brass Glass
HEIGHT	24cm 9.45"
WIDTH DIAMETER	30cm 11.81"
LENGTH PROJECTION	n/a
WEIGHT	1.88KG 4.14lbs
LAMP HOLDER	E27 or E26 *
MAX WATTAGE	6.5W x 1
VOLTAGE	220/240v or 110/120v*
IP RATING	65
CLASS PROTECTION	II
SHADE CODE	GL133 GLWP01
CABLE CHAIN BAR LENGT	n/a
CABLE TYPE	-

Fixing Bracket MLWB17 | Polished Brass

* Fixing bracket may differ for UL wired products.









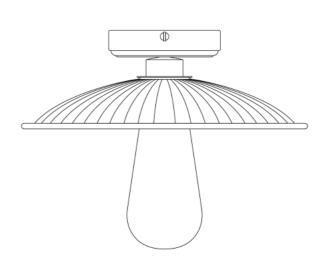


MLBCF007POLBRSOP

Polished Brass



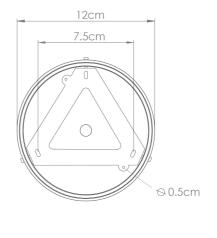




MATERIAL	Brass Glass
HEIGHT	24cm 9.45"
WIDTH DIAMETER	30cm 11.81"
LENGTH PROJECTION	n/a
WEIGHT	1.88KG 4.14lbs
LAMP HOLDER	E27 or E26 *
MAX WATTAGE	6.5W x 1
VOLTAGE	220/240v or 110/120v *
IP RATING	65
CLASS PROTECTION	П
SHADE CODE	GL133 GLWP02
CABLE CHAIN BAR LENGT	n/a
CABLE TYPE	-

Fixing Bracket MLWB17 | Polished Brass

* Fixing bracket may differ for UL wired products.










MLBCF007SATBRSCL

Satin Brass








MATERIAL	Brass Glass
HEIGHT	24cm 9.45"
WIDTH DIAMETER	30cm 11.81"
LENGTH PROJECTION	n/a
WEIGHT	1.88KG 4.14lbs
LAMP HOLDER	E27 or E26 *
MAX WATTAGE	6.5W x 1
VOLTAGE	220/240v or 110/120v*
IP RATING	65
CLASS PROTECTION	II
SHADE CODE	GL133 GLWP01
CABLE CHAIN BAR LENGT	n/a
CABLE TYPE	-

Fixing Bracket MLWB17 | Satin Brass

* Fixing bracket may differ for UL wired products.









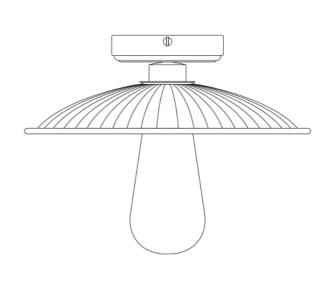


MLBCF007SATBRSOP

Satin Brass







MATERIAL	Brass Glass
HEIGHT	24cm 9.45"
WIDTH DIAMETER	30cm 11.81"
LENGTH PROJECTION	n/a
WEIGHT	1.88KG 4.14lbs
LAMP HOLDER	E27 or E26 *
MAX WATTAGE	6.5W x 1
VOLTAGE	220/240v or 110/120v*
IP RATING	65
CLASS PROTECTION	II
SHADE CODE	GL133 GLWP02
CABLE CHAIN BAR LENGT	n/a
CABLE TYPE	

Fixing Bracket MLWB17 | Satin Brass

* Fixing bracket may differ for UL wired products.

