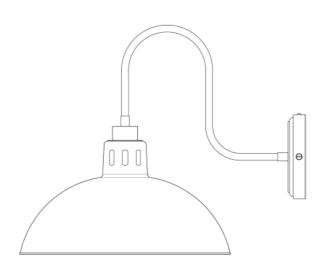


MLBWL051ANTBRSCL

Antique Brass

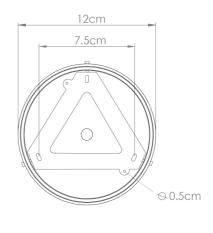






MATERIAL	Brass Glass
HEIGHT	32.5cm 12.8"
WIDTH DIAMETER	30cm 11.81"
LENGTH PROJECTION	42cm 16.54"
WEIGHT	1.46KG 3.22lbs
LAMPHOLDER	E27 x 1
MAX WATTAGE	6.5W x 1
VOLTAGE	220/240v
IP RATING	65
CLASS PROTECTION	II
SHADE	GLWP01
FLEX BAR CHAIN LENGT	n/a
CABLE TYPE	-

Fixing Bracket MLWB17 | Antique Brass









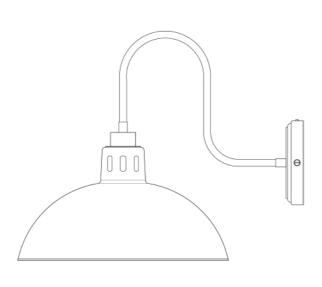


MLBWL051ANTBRSOP

Antique Brass

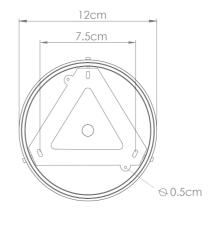






MATERIAL	Brass Glass
HEIGHT	32.5cm 12.8"
WIDTH DIAMETER	30cm 11.81"
LENGTH PROJECTION	42cm 16.54"
WEIGHT	1.46KG 3.22lbs
LAMPHOLDER	E27 x 1
MAX WATTAGE	6.5W x 1
VOLTAGE	220/240v
IP RATING	65
CLASS PROTECTION	II
SHADE	GLWP02
FLEX BAR CHAIN LENGT	n/a
CABLE TYPE	

Fixing Bracket MLWB17 | Antique Brass









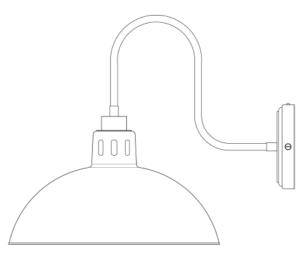


MLBWL051ANTSLVCL

Antique Silver

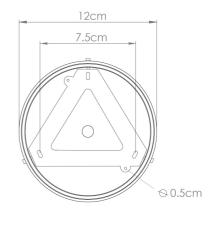






MATERIAL	Brass Glass
HEIGHT	32.5cm 12.8"
WIDTH DIAMETER	30cm 11.81"
LENGTH PROJECTION	42cm 16.54"
WEIGHT	1.46KG 3.22lbs
LAMPHOLDER	E27 x 1
MAX WATTAGE	6.5W x 1
VOLTAGE	220/240v
IP RATING	65
CLASS PROTECTION	II
SHADE	GLWP01
FLEX BAR CHAIN LENGT	n/a
CABLE TYPE	-

Fixing Bracket MLWB17 | Antique Silver











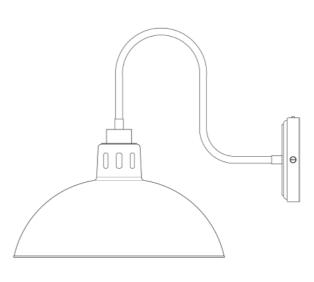


MLBWL051ANTSLVOP

Antique Silver

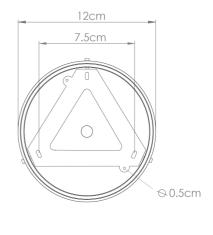






MATERIAL	Brass Glass
HEIGHT	32.5cm 12.8"
WIDTH DIAMETER	30cm 11.81"
LENGTH PROJECTION	42cm 16.54"
WEIGHT	1.46KG 3.22lbs
LAMPHOLDER	E27 x 1
MAX WATTAGE	6.5W x 1
VOLTAGE	220/240v
IP RATING	65
CLASS PROTECTION	П
SHADE	GLWP02
FLEX BAR CHAIN LENGT	n/a
CABLE TYPE	-

Fixing Bracket MLWB17 | Antique Silver









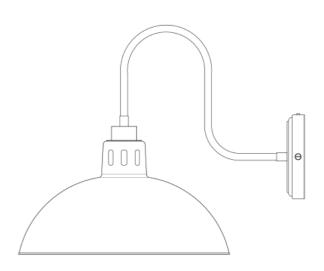


MLBWL051NATBRSCL

Natural Brass

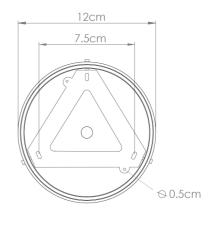






MATERIAL	Brass Glass
HEIGHT	32.5cm 12.8"
WIDTH DIAMETER	30cm 11.81"
LENGTH PROJECTION	42cm 16.54"
WEIGHT	1.46KG 3.22lbs
LAMPHOLDER	E27 x 1
MAX WATTAGE	6.5W x 1
VOLTAGE	220/240v
IP RATING	65
CLASS PROTECTION	II
SHADE	GLWP01
FLEX BAR CHAIN LENGT	n/a
CABLE TYPE	-

Fixing Bracket MLWB17 | Natural Brass









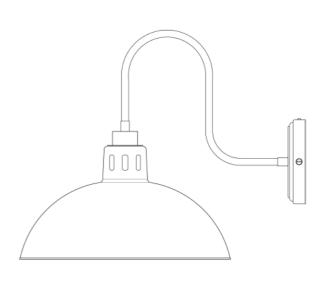


MLBWL051NATBRSOP

Natural Brass

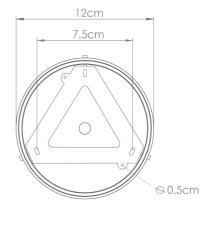






MATERIAL	Brass Glass
HEIGHT	22.5 142.011
пеідпі	32.5cm 12.8"
WIDTH DIAMETER	30cm 11.81"
LENGTH PROJECTION	42cm 16.54"
WEIGHT	1.46KG 3.22lbs
LAMPHOLDER	E27 x 1
MAX WATTAGE	6.5W x 1
VOLTAGE	220/240v
IP RATING	65
CLASS PROTECTION	II
SHADE	GLWP02
FLEX BAR CHAIN LENGT	n/a
CABLE TYPE	-

Fixing Bracket MLWB17 | Natural Brass







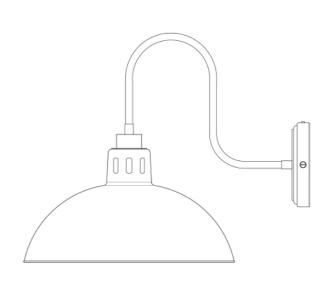


MLBWL051PCMBKCL

Matt Black

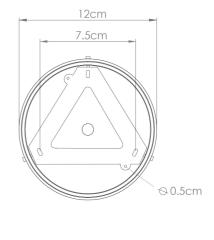






MATERIAL	Brass Glass
HEIGHT	32.5cm 12.8"
WIDTH DIAMETER	30cm 11.81"
LENGTH PROJECTION	42cm 16.54"
WEIGHT	1.46KG 3.22lbs
LAMPHOLDER	E27 x 1
MAX WATTAGE	6.5W x 1
VOLTAGE	220/240v
IP RATING	65
CLASS PROTECTION	II
SHADE	GLWP01
FLEX BAR CHAIN LENGT	n/a
CABLE TYPE	-

Fixing Bracket MLWB17 | Matt Black









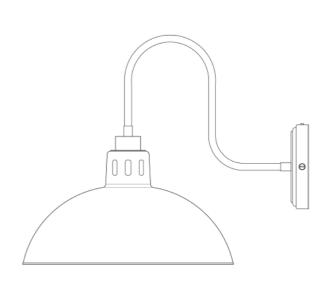


MLBWL051PCMBKOP

Matt Black







MATERIAL	Brass Glass
HEIGHT	32.5cm 12.8"
WIDTH DIAMETER	30cm 11.81"
LENGTH PROJECTION	42cm 16.54"
WEIGHT	1.5KG 3.31lbs
LAMPHOLDER	E27 x 1
MAX WATTAGE	40W x 1
VOLTAGE	220/240v
IP RATING	65
CLASS PROTECTION	II
SHADE	-
FLEX BAR CHAIN LENGT	n/a
CABLE TYPE	-

Fixing Bracket -







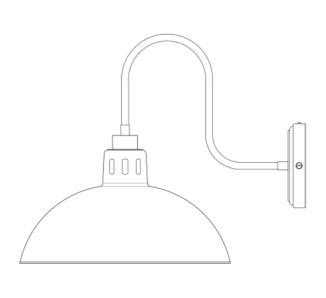


MLBWL051PCWTECL

White

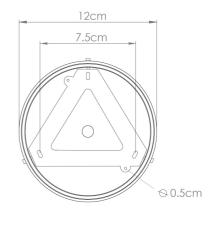






MATERIAL	Brass Glass
HEIGHT	32.5cm 12.8"
WIDTH DIAMETER	30cm 11.81"
LENGTH PROJECTION	42cm 16.54"
WEIGHT	1.46KG 3.22lbs
LAMPHOLDER	E27 x 1
MAX WATTAGE	6.5W x 1
VOLTAGE	220/240v
IP RATING	65
CLASS PROTECTION	II
SHADE	GLWP01
FLEX BAR CHAIN LENGT	n/a
CABLE TYPE	

Fixing Bracket MLWB17 | White









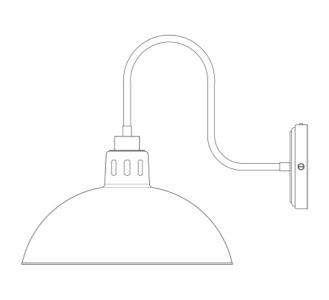


MLBWL051PCWTEOP

White

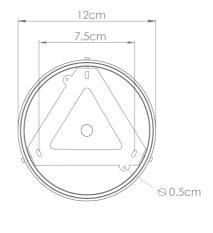






MATERIAL	Brass Glass
HEIGHT	32.5cm 12.8"
WIDTH DIAMETER	30cm 11.81"
LENGTH PROJECTION	42cm 16.54"
WEIGHT	1.46KG 3.22lbs
LAMPHOLDER	E27 x 1
MAX WATTAGE	6.5W x 1
VOLTAGE	220/240v
IP RATING	65
CLASS PROTECTION	II
SHADE	GLWP02
FLEX BAR CHAIN LENGT	n/a
CABLE TYPE	-

Fixing Bracket MLWB17 | White












MLBWL051POLBRSCL

Polished Brass








MATERIAL	Brass Glass
HEIGHT	32.5cm 12.8"
WIDTH DIAMETER	30cm 11.81"
LENGTH PROJECTION	42cm 16.54"
WEIGHT	1.46KG 3.22lbs
LAMPHOLDER	E27 x 1
MAX WATTAGE	6.5W x 1
VOLTAGE	220/240v
IP RATING	65
CLASS PROTECTION	II
SHADE	GLWP01
FLEX BAR CHAIN LENGT	n/a
CABLE TYPE	-

Fixing Bracket MLWB17 | Polished Brass









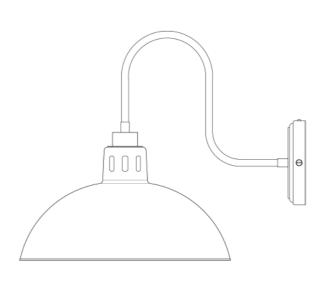


MLBWL051POLBRSOP

Polished Brass

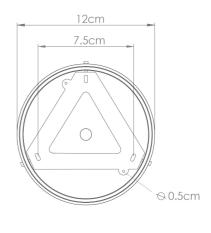






MATERIAL	Brass Glass
HEIGHT	32.5cm 12.8"
WIDTH DIAMETER	30cm 11.81"
LENGTH PROJECTION	42cm 16.54"
WEIGHT	1.46KG 3.22lbs
LAMPHOLDER	E27 x 1
MAX WATTAGE	6.5W x 1
VOLTAGE	220/240v
IP RATING	65
CLASS PROTECTION	П
SHADE	GLWP02
FLEX BAR CHAIN LENGT	n/a
CABLE TYPE	-

Fixing Bracket MLWB17 | Polished Brass









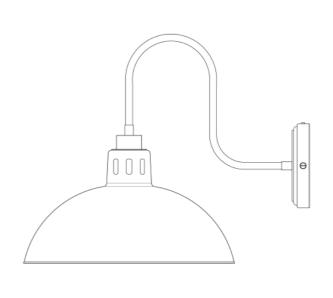


MLBWL051SATBRSCL

Satin Brass








MATERIAL	Brass Glass
HEIGHT	32.5cm 12.8"
WIDTH DIAMETER	30cm 11.81"
LENGTH PROJECTION	42cm 16.54"
WEIGHT	1.46KG 3.22lbs
LAMPHOLDER	E27 x 1
MAX WATTAGE	6.5W x 1
VOLTAGE	220/240v
IP RATING	65
CLASS PROTECTION	П
SHADE	GLWP01
FLEX BAR CHAIN LENGT	n/a
CABLE TYPE	-

Fixing Bracket MLWB17 | Satin Brass









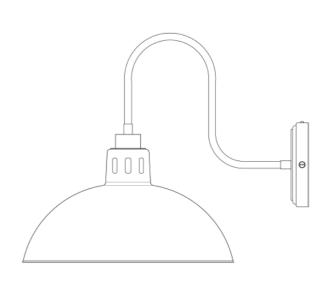


MLBWL051SATBRSOP

Satin Brass







MATERIAL	Brass Glass
HEIGHT	32.5cm 12.8"
WIDTH DIAMETER	30cm 11.81"
LENGTH PROJECTION	42cm 16.54"
WEIGHT	1.46KG 3.22lbs
LAMPHOLDER	E27 x 1
MAX WATTAGE	6.5W x 1
VOLTAGE	220/240v
IP RATING	65
CLASS PROTECTION	II
SHADE	GLWP02
FLEX BAR CHAIN LENGT	n/a
CABLE TYPE	-

Fixing Bracket MLWB17 | Satin Brass

