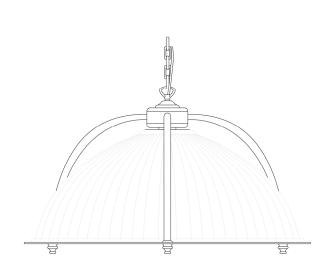
## **BOUSTA Pendant**

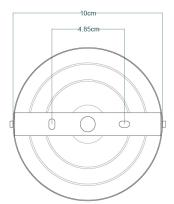
MLP352ANTBRS Antique Brass

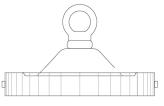




MATERIAL	Brass   Steel   Glass
HEIGHT	30cm   11.81"
WIDTH   DIAMETER	35cm   13.78"
LENGTH   PROJECTION	n/a
WEIGHT	2.65KG   5.84lbs
LAMPHOLDER	E27 x 1
MAX WATTAGE	40W x 1
VOLTAGE	220/240v
IP RATING	20
CLASS PROTECTION	1
SHADE	GL025
FLEX   BAR   CHAIN LENGT	100cm   40"
CABLE TYPE	MLCA010   2 Core Flat   Brown   PVC

#### Fixing Bracket MLROSE05HOOK | Antique Brass





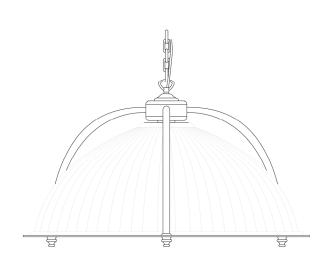




## **BOUSTA Pendant**

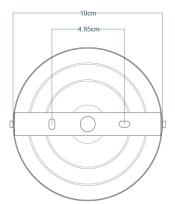
### MLP352ANTSLV Antique Silver

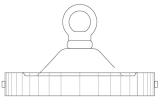




MATERIAL	Brass   Steel   Glass
HEIGHT	30cm   11.81"
WIDTH   DIAMETER	35cm   13.78"
LENGTH   PROJECTION	n/a
WEIGHT	2.65KG   5.84lbs
LAMPHOLDER	E27 x 1
MAX WATTAGE	40W x 1
VOLTAGE	220/240v
IP RATING	20
CLASS PROTECTION	1
SHADE	GL025
FLEX   BAR   CHAIN LENGT	100cm   40''
CABLE TYPE	MLCA014   2 Core Flat   Clear   PVC

#### Fixing Bracket MLROSE05HOOK | Antique Silver





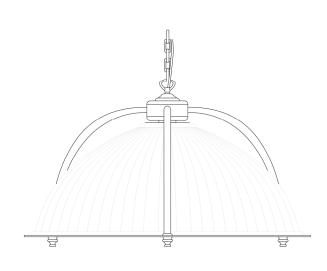




## **BOUSTA Pendant**

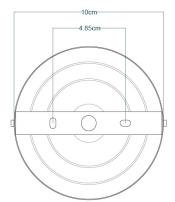
### MLP352POLBRS Polished Brass

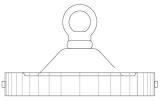




MATERIAL	Brass   Steel   Glass
HEIGHT	30cm   11.81"
WIDTH   DIAMETER	35cm   13.78''
LENGTH   PROJECTION	n/a
WEIGHT	2.65KG   5.84lbs
LAMPHOLDER	E27 x 1
MAX WATTAGE	40W x 1
VOLTAGE	220/240v
IP RATING	20
CLASS PROTECTION	1
SHADE	GL025
FLEX   BAR   CHAIN LENGT	100cm   40"
CABLE TYPE	MLCA038   2 Core Flat   Gold   PVC

#### Fixing Bracket MLROSE05HOOK | Polished Brass





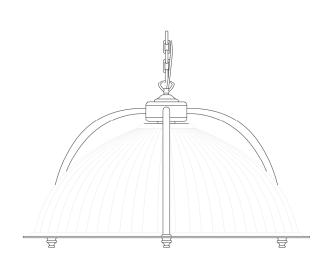




## **BOUSTA Pendant**

MLP352SATBRS Satin Brass





MATERIAL	Brass   Steel   Glass
HEIGHT	30cm   11.81"
WIDTH   DIAMETER	35cm   13.78"
LENGTH   PROJECTION	n/a
WEIGHT	2.65KG   5.84lbs
LAMPHOLDER	E27 x 1
MAX WATTAGE	40W x 1
VOLTAGE	220/240v
IP RATING	20
CLASS PROTECTION	1
SHADE	GL025
FLEX   BAR   CHAIN LENGT	100cm   40''
CABLE TYPE	MLCA038   2 Core Flat   Gold   PVC

#### Fixing Bracket MLROSE05HOOK | Satin Brass

