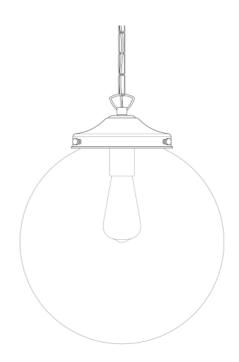


MLP309ANTBRS **Antique Brass**





MATERIAL	Brass Glass
HEIGHT	31cm 12.2"
WIDTH DIAMETER	25cm 9.84"
LENGTH PROJECTION	n/a
WEIGHT	1.28KG 2.82lbs
LAMP HOLDER	E27 or E26 *
MAX WATTAGE	60W x 1
VOLTAGE	220/240v or 110/120v*
IP RATING	20
CLASS PROTECTION	T
SHADE CODE	GL135
CABLE CHAIN BAR LENGT	100cm 40"
CABLE TYPE	MLCA010 2 Core Flat Brown PVC

Fixing Bracket MLROSE05HOOK | Antique Brass

* Fixing bracket may differ for UL wired products.








Antique Silver MLP309ANTSLV





MATERIAL	Brass Glass
HEIGHT	31cm 12.2"
WIDTH DIAMETER	25cm 9.84"
LENGTH PROJECTION	n/a
WEIGHT	1.28KG 2.82lbs
LAMP HOLDER	E27 or E26 *
MAX WATTAGE	60W x 1
VOLTAGE	220/240v or 110/120v*
IP RATING	20
CLASS PROTECTION	T
SHADE CODE	GL135
CABLE CHAIN BAR LENGT	100cm 40"
CABLE TYPE	MLCA014 2 Core Flat Clear PVC

Fixing Bracket MLROSE05HOOK | Antique Silver

* Fixing bracket may differ for UL wired products.








MLP309PCBLK **Black**





MATERIAL	Brass Glass
HEIGHT	31cm 12.2"
WIDTH DIAMETER	25cm 9.84"
LENGTH PROJECTION	n/a
WEIGHT	1.28KG 2.82lbs
LAMP HOLDER	E27 or E26 *
MAX WATTAGE	60W x 1
VOLTAGE	220/240v or 110/120v*
IP RATING	20
CLASS PROTECTION	1
SHADE CODE	GL135
CABLE CHAIN BAR LENGT	100cm 40"
CABLE TYPE	MLCA009

Fixing Bracket MLROSE05HOOK | Black

* Fixing bracket may differ for UL wired products.








MLP309PCMBK Matt Black





MATERIAL	Brass Glass
HEIGHT	31cm 12.2"
WIDTH DIAMETER	25cm 9.84"
LENGTH PROJECTION	n/a
WEIGHT	1.28KG 2.82lbs
LAMP HOLDER	E27 or E26 *
MAX WATTAGE	60W x 1
VOLTAGE	220/240v or 110/120v*
IP RATING	20
CLASS PROTECTION	1
SHADE CODE	GL135
CABLE CHAIN BAR LENGT	100cm 40"
CABLE TYPE	MLCA009

Fixing Bracket MLROSE05HOOK | Matt Black

* Fixing bracket may differ for UL wired products.








MLP309PCWTE

White







MATERIAL	Brass
HEIGHT	23cm 9.06"
WIDTH DIAMETER	30cm 11.81"
LENGTH PROJECTION	18cm 7.09"
WEIGHT	0KG 0lbs
LAMP HOLDER	E27 or E26 *
MAX WATTAGE	6.5W x 1
VOLTAGE	220/240v or 110/120v*
IP RATING	65
CLASS PROTECTION	1
SHADE CODE	-
CABLE CHAIN BAR LENGT	100cm 40"
CABLE TYPE	

Fixing Bracket MLROSE05

* Fixing bracket may differ for UL wired products.








MLP309POLBRS

Polished Brass





MATERIAL	Brass Glass
HEIGHT	31cm 12.2"
WIDTH DIAMETER	25cm 9.84"
LENGTH PROJECTION	n/a
WEIGHT	1.28KG 2.82lbs
LAMP HOLDER	E27 or E26 *
MAX WATTAGE	60W x 1
VOLTAGE	220/240v or 110/120v*
IP RATING	20
CLASS PROTECTION	I
SHADE CODE	GL135
CABLE CHAIN BAR LENGT	100cm 40"
CABLE TYPE	MLCA038 2 Core Flat Gold PVC

Fixing Bracket MLROSE05HOOK | Polished Brass

* Fixing bracket may differ for UL wired products.








MLP309POLCHR **Polished Chrome**





MATERIAL	Brass Glass
HEIGHT	31cm 12.2"
WIDTH DIAMETER	25cm 9.84"
LENGTH PROJECTION	n/a
WEIGHT	1.28KG 2.82lbs
LAMP HOLDER	E27 or E26 *
MAX WATTAGE	60W x 1
VOLTAGE	220/240v or 110/120v*
IP RATING	20
CLASS PROTECTION	1
SHADE CODE	GL135
CABLE CHAIN BAR LENGT	100cm 40"
CABLE TYPE	MLCA014 2 Core Flat Clear PVC

Fixing Bracket MLROSE05HOOK|Polished Chrome

* Fixing bracket may differ for UL wired products.








MLP309SATBRS Satin Brass





MATERIAL	Brass Glass
HEIGHT	31cm 12.2"
WIDTH DIAMETER	25cm 9.84"
LENGTH PROJECTION	n/a
WEIGHT	1.28KG 2.82lbs
LAMP HOLDER	E27 or E26 *
MAX WATTAGE	60W x 1
VOLTAGE	220/240v or 110/120v*
IP RATING	20
CLASS PROTECTION	I
SHADE CODE	GL135
CABLE CHAIN BAR LENGT	100cm 40"
CABLE TYPE	MLCA038 2 Core Flat Gold PVC

Fixing Bracket MLROSE05HOOK | Satin Brass

* Fixing bracket may differ for UL wired products.








MLP309SATCHR Satin Chrome





MATERIAL	Brass Glass
HEIGHT	31cm 12.2"
WIDTH DIAMETER	25cm 9.84"
LENGTH PROJECTION	n/a
WEIGHT	1.28KG 2.82lbs
LAMP HOLDER	E27 or E26 *
MAX WATTAGE	60W x 1
VOLTAGE	220/240v or 110/120v*
IP RATING	20
CLASS PROTECTION	I
SHADE CODE	GL135
CABLE CHAIN BAR LENGT	100cm 40"
CABLE TYPE	MLCA014 2 Core Flat Clear PVC

Fixing Bracket MLROSE05HOOK | Satin Chrome

* Fixing bracket may differ for UL wired products.



