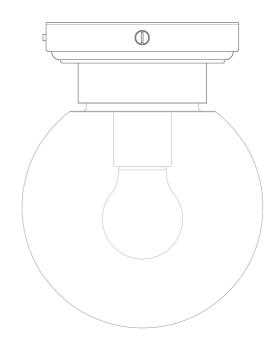


MLBCF011ANTBRSCL

Antique Brass



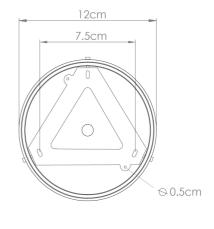




MATERIAL	Brass Glass
HEIGHT	20cm 7.87"
WIDTH DIAMETER	15cm 5.91"
LENGTH PROJECTION	n/a
WEIGHT	0.98KG 2.16lbs
LAMP HOLDER	E27 or E26 *
MAX WATTAGE	40W x 1
VOLTAGE	220/240v or 110/120v *
IP RATING	65
CLASS PROTECTION	II
SHADE CODE	GL166
CABLE CHAIN BAR LENGT	n/a
CABLE TYPE	-

Fixing Bracket MLWB17 | Antique Brass

* Fixing bracket may differ for UL wired products.









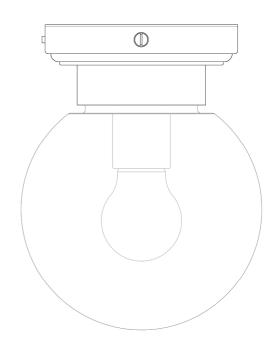


MLBCF011ANTBRSOP

Antique Brass



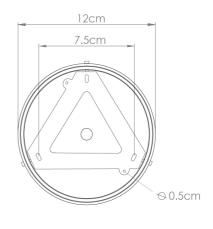




MATERIAL	Brass Glass
HEIGHT	20cm 7.87"
WIDTH DIAMETER	15cm 5.91"
LENGTH PROJECTION	n/a
WEIGHT	0.98KG 2.16lbs
LAMP HOLDER	E27 or E26 *
MAX WATTAGE	40W x 1
VOLTAGE	220/240v or 110/120v *
IP RATING	65
CLASS PROTECTION	II
SHADE CODE	GL167
CABLE CHAIN BAR LENGT	n/a
CABLE TYPE	-

Fixing Bracket MLWB17 | Antique Brass

* Fixing bracket may differ for UL wired products.









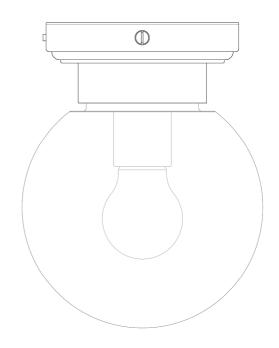


MLBCF011ANTSLVCL

Antique Silver



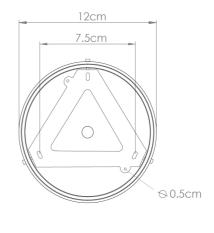




MATERIAL	Brass Glass
HEIGHT	20cm 7.87"
WIDTH DIAMETER	15cm 5.91"
LENGTH PROJECTION	n/a
WEIGHT	0.98KG 2.16lbs
LAMP HOLDER	E27 or E26 *
MAX WATTAGE	40W x 1
VOLTAGE	220/240v or 110/120v *
IP RATING	65
CLASS PROTECTION	II
SHADE CODE	GL166
CABLE CHAIN BAR LENGT	n/a
CABLE TYPE	-

Fixing Bracket MLWB17 | Antique Silver

* Fixing bracket may differ for UL wired products.









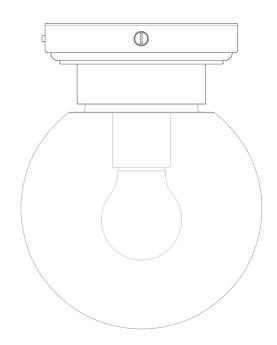


MLBCF011ANTSLVOP

Antique Silver



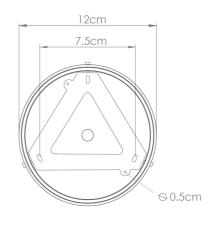




MATERIAL	Brass Glass
HEIGHT	20cm 7.87"
WIDTH DIAMETER	15cm 5.91"
LENGTH PROJECTION	n/a
WEIGHT	0.98KG 2.16lbs
LAMP HOLDER	E27 or E26 *
MAX WATTAGE	40W x 1
VOLTAGE	220/240v or 110/120v *
IP RATING	65
CLASS PROTECTION	II
SHADE CODE	GL167
CABLE CHAIN BAR LENGT	n/a
CABLE TYPE	-

Fixing Bracket MLWB17 | Antique Silver

* Fixing bracket may differ for UL wired products.









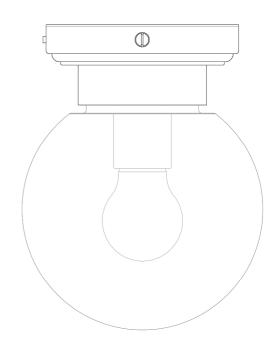


MLBCF011NATBRSCL

Natural Brass



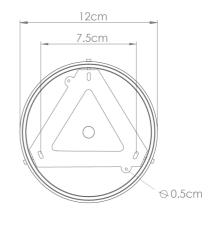




MATERIAL	Brass Glass
HEIGHT	20cm 7.87"
WIDTH DIAMETER	15cm 5.91"
LENGTH PROJECTION	n/a
WEIGHT	0.98KG 2.16lbs
LAMP HOLDER	E27 or E26 *
MAX WATTAGE	40W x 1
VOLTAGE	220/240v or 110/120v *
IP RATING	65
CLASS PROTECTION	II
SHADE CODE	GL166
CABLE CHAIN BAR LENGT	n/a
CABLE TYPE	-

Fixing Bracket MLWB17 | Natural Brass

* Fixing bracket may differ for UL wired products.









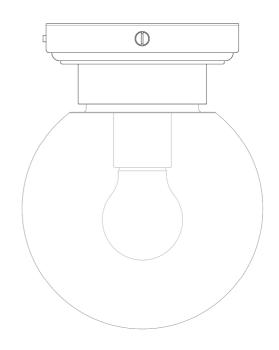


MLBCF011NATBRSOP

Natural Brass



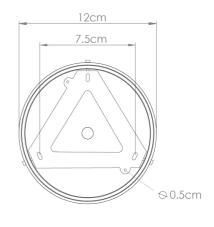




MATERIAL	Brass Glass
HEIGHT	20cm 7.87"
WIDTH DIAMETER	15cm 5.91"
LENGTH PROJECTION	n/a
WEIGHT	0.98KG 2.16lbs
LAMP HOLDER	E27 or E26 *
MAX WATTAGE	40W x 1
VOLTAGE	220/240v or 110/120v *
IP RATING	65
CLASS PROTECTION	II
SHADE CODE	GL167
CABLE CHAIN BAR LENGT	n/a
CABLE TYPE	-

Fixing Bracket MLWB17 | Natural Brass

* Fixing bracket may differ for UL wired products.









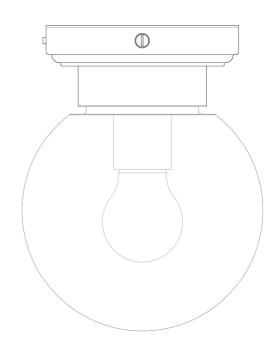


MLBCF011POLBRSCL

Polished Brass



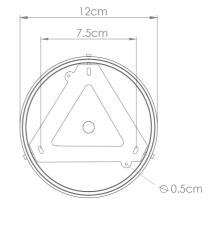




MATERIAL	Brass Glass
HEIGHT	20cm 7.87"
WIDTH DIAMETER	15cm 5.91"
LENGTH PROJECTION	n/a
WEIGHT	0.98KG 2.16lbs
LAMP HOLDER	E27 or E26 *
MAX WATTAGE	40W x 1
VOLTAGE	220/240v or 110/120v *
IP RATING	65
CLASS PROTECTION	II
SHADE CODE	GL166
CABLE CHAIN BAR LENGT	n/a
CABLE TYPE	-

Fixing Bracket MLWB17 | Polished Brass

* Fixing bracket may differ for UL wired products.









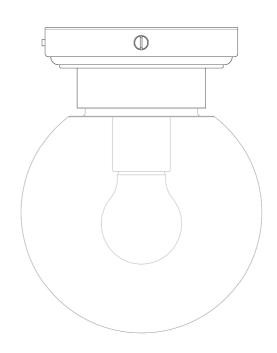


MLBCF011POLBRSOP

Polished Brass



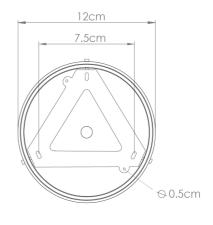




MATERIAL	Brass Glass
HEIGHT	20cm 7.87"
WIDTH DIAMETER	15cm 5.91"
LENGTH PROJECTION	n/a
WEIGHT	0.98KG 2.16lbs
LAMP HOLDER	E27 or E26 *
MAX WATTAGE	40W x 1
VOLTAGE	220/240v or 110/120v *
IP RATING	65
CLASS PROTECTION	II
SHADE CODE	GL167
CABLE CHAIN BAR LENGT	n/a
CABLE TYPE	-

Fixing Bracket MLWB17 | Polished Brass

* Fixing bracket may differ for UL wired products.









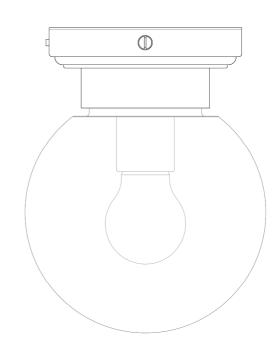


MLBCF011SATBRSCL

Satin Brass



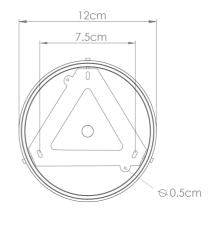




MATERIAL	Brass Glass
HEIGHT	20cm 7.87"
WIDTH DIAMETER	15cm 5.91"
LENGTH PROJECTION	n/a
WEIGHT	0.98KG 2.16lbs
LAMP HOLDER	E27 or E26 *
MAX WATTAGE	40W x 1
VOLTAGE	220/240v or 110/120v *
IP RATING	65
CLASS PROTECTION	II
SHADE CODE	GL166
CABLE CHAIN BAR LENGT	n/a
CABLE TYPE	-

Fixing Bracket MLWB17 | Satin Brass

* Fixing bracket may differ for UL wired products.









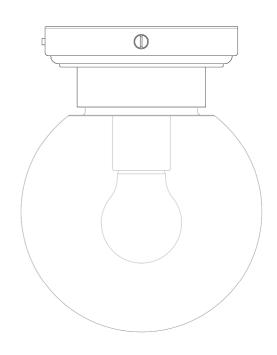


MLBCF011SATBRSOP

Satin Brass







MATERIAL	Brass Glass
HEIGHT	20cm 7.87"
WIDTH DIAMETER	15cm 5.91"
LENGTH PROJECTION	n/a
WEIGHT	0.98KG 2.16lbs
LAMP HOLDER	E27 or E26 *
MAX WATTAGE	40W x 1
VOLTAGE	220/240v or 110/120v *
IP RATING	65
CLASS PROTECTION	II
SHADE CODE	GL167
CABLE CHAIN BAR LENGT	n/a
CABLE TYPE	-

Fixing Bracket MLWB17 | Satin Brass

* Fixing bracket may differ for UL wired products.

