

MLBWL012ANTBRSCL

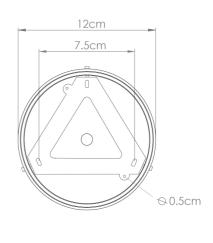
Antique Brass





MATERIAL	Brass Glass
HEIGHT	31.5cm 12.4"
WIDTH DIAMETER	28cm 11.02"
LENGTH PROJECTION	29cm 11.42"
WEIGHT	1.35KG 2.98lbs
LAMPHOLDER	E27 x 1
MAX WATTAGE	6.5W x 1
VOLTAGE	220/240v
IP RATING	65
CLASS PROTECTION	II
SHADE	GLWP01
FLEX BAR CHAIN LENGT	n/a
CABLE TYPE	

Fixing Bracket MLWB17 | Antique Brass









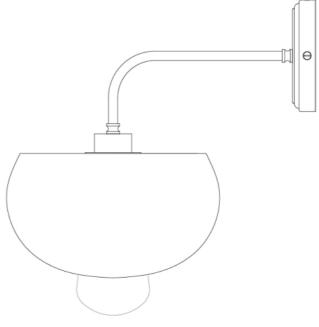


MLBWL012ANTBRSOP

Antique Brass

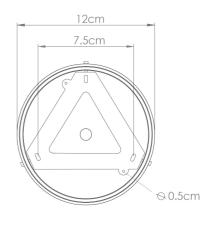






MATERIAL	Brass Glass
HEIGHT	31.5cm 12.4"
WIDTH DIAMETER	28cm 11.02"
LENGTH PROJECTION	29cm 11.42"
WEIGHT	1.35KG 2.98lbs
LAMPHOLDER	E27 x 1
MAX WATTAGE	6.5W x 1
VOLTAGE	220/240v
IP RATING	65
CLASS PROTECTION	II
SHADE	GLWP02
FLEX BAR CHAIN LENGT	n/a
CABLE TYPE	-

Fixing Bracket MLWB17 | Antique Brass









MLBWL012ANTSLVCL

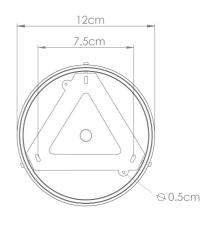
Antique Silver





MATERIAL	Brass Glass
HEIGHT	31.5cm 12.4"
WIDTH DIAMETER	28cm 11.02"
LENGTH PROJECTION	29cm 11.42"
WEIGHT	1.35KG 2.98lbs
LAMPHOLDER	E27 x 1
MAX WATTAGE	6.5W x 1
VOLTAGE	220/240v
IP RATING	65
CLASS PROTECTION	II
SHADE	GLWP01
FLEX BAR CHAIN LENGT	n/a
CABLE TYPE	-

Fixing Bracket MLWB17 | Antique Silver









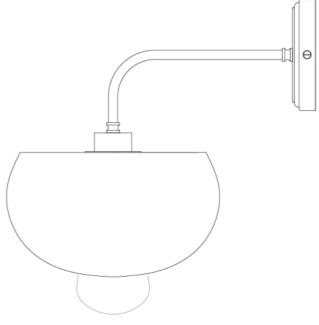


MLBWL012ANTSLVOP

Antique Silver

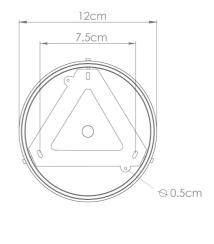






MATERIAL	Brass Glass
HEIGHT	31.5cm 12.4"
WIDTH DIAMETER	28cm 11.02"
LENGTH PROJECTION	29cm 11.42"
WEIGHT	1.35KG 2.98lbs
LAMPHOLDER	E27 x 1
MAX WATTAGE	6.5W x 1
VOLTAGE	220/240v
IP RATING	65
CLASS PROTECTION	П
SHADE	GLWP02
FLEX BAR CHAIN LENGT	n/a
CABLE TYPE	-

Fixing Bracket MLWB17 | Antique Silver












MLBWL012NATBRSCL

Natural Brass

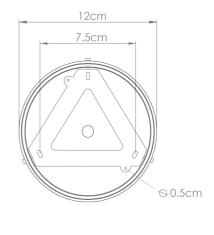






MATERIAL	Brass Glass
HEIGHT	31.5cm 12.4"
WIDTH DIAMETER	28cm 11.02"
LENGTH PROJECTION	29cm 11.42"
WEIGHT	1.35KG 2.98lbs
LAMPHOLDER	E27 x 1
MAX WATTAGE	6.5W x 1
VOLTAGE	220/240v
IP RATING	65
CLASS PROTECTION	II
SHADE	GLWP01
FLEX BAR CHAIN LENGT	n/a
CABLE TYPE	-

Fixing Bracket MLWB17 | Natural Brass









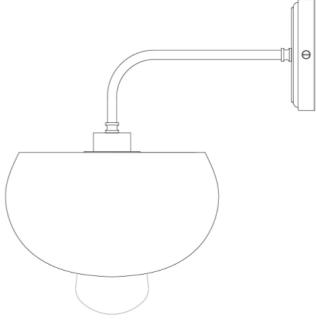


MLBWL012NATBRSOP

Natural Brass

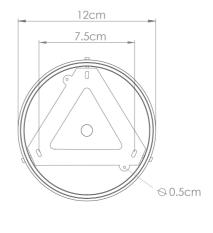






MATERIAL	Brass Glass
HEIGHT	31.5cm 12.4"
WIDTH DIAMETER	28cm 11.02"
LENGTH PROJECTION	29cm 11.42"
WEIGHT	1.35KG 2.98lbs
LAMPHOLDER	E27 x 1
MAX WATTAGE	6.5W x 1
VOLTAGE	220/240v
IP RATING	65
CLASS PROTECTION	II
SHADE	GLWP02
FLEX BAR CHAIN LENGT	n/a
CABLE TYPE	-

Fixing Bracket MLWB17 | Natural Brass











MLBWL012PCMBKCL

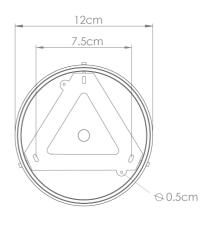
Matt Black





MATERIAL	Brass Glass
HEIGHT	31.5cm 12.4"
WIDTH DIAMETER	28cm 11.02"
LENGTH PROJECTION	29cm 11.42"
WEIGHT	1.35KG 2.98lbs
LAMPHOLDER	E27 x 1
MAX WATTAGE	6.5W x 1
VOLTAGE	220/240v
IP RATING	65
CLASS PROTECTION	II
SHADE	GLWP01
FLEX BAR CHAIN LENGT	n/a
CABLE TYPE	-

Fixing Bracket MLWB17 | Matt Black









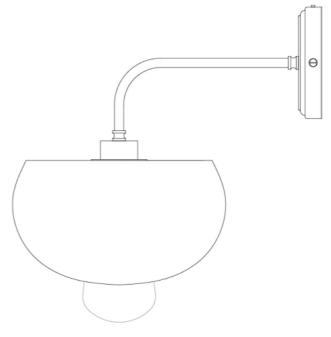


MLBWL012PCMBKOP

Matt Black








MATERIAL	Brass Glass
HEIGHT	31.5cm 12.4"
WIDTH DIAMETER	28cm 11.02"
LENGTH PROJECTION	29cm 11.42"
WEIGHT	1.35KG 2.98lbs
LAMPHOLDER	E27 x 1
MAX WATTAGE	6.5W x 1
VOLTAGE	220/240v
IP RATING	65
CLASS PROTECTION	II
SHADE	GLWP02
FLEX BAR CHAIN LENGT	n/a
CABLE TYPE	-

Fixing Bracket MLWB17 | Matt Black











MLBWL012PCWTECL

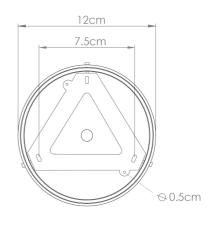
White





MATERIAL	Brass Glass
HEIGHT	31.5cm 12.4"
WIDTH DIAMETER	28cm 11.02"
LENGTH PROJECTION	29cm 11.42"
WEIGHT	1.35KG 2.98lbs
LAMPHOLDER	E27 x 1
MAX WATTAGE	6.5W x 1
VOLTAGE	220/240v
IP RATING	65
CLASS PROTECTION	П
SHADE	GLWP01
FLEX BAR CHAIN LENGT	n/a
CABLE TYPE	-

Fixing Bracket MLWB17 | White









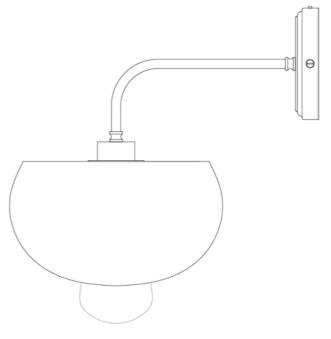


MLBWL012PCWTEOP

White

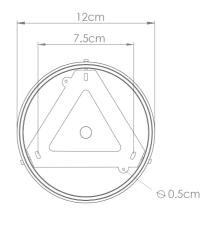






MATERIAL	Brass Glass
HEIGHT	31.5cm 12.4"
WIDTH DIAMETER	28cm 11.02"
LENGTH PROJECTION	29cm 11.42"
WEIGHT	1.35KG 2.98lbs
LAMPHOLDER	E27 x 1
MAX WATTAGE	6.5W x 1
VOLTAGE	220/240v
IP RATING	65
CLASS PROTECTION	II
SHADE	GLWP02
FLEX BAR CHAIN LENGT	n/a
CABLE TYPE	-

Fixing Bracket MLWB17 | White











MLBWL012POLBRSCL

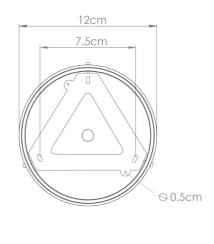
Polished Brass





MATERIAL	Brass Glass
HEIGHT	31.5cm 12.4"
WIDTH DIAMETER	28cm 11.02"
LENGTH PROJECTION	29cm 11.42"
WEIGHT	1.35KG 2.98lbs
LAMPHOLDER	E27 x 1
MAX WATTAGE	6.5W x 1
VOLTAGE	220/240v
IP RATING	65
CLASS PROTECTION	II
SHADE	GLWP01
FLEX BAR CHAIN LENGT	n/a
CABLE TYPE	-

Fixing Bracket MLWB17 | Polished Brass











MLBWL012POLBRSOP

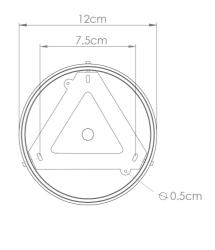
Polished Brass





MATERIAL	Brass Glass
HEIGHT	31.5cm 12.4"
WIDTH DIAMETER	28cm 11.02"
LENGTH PROJECTION	29cm 11.42"
WEIGHT	1.35KG 2.98lbs
LAMPHOLDER	E27 x 1
MAX WATTAGE	6.5W x 1
VOLTAGE	220/240v
IP RATING	65
CLASS PROTECTION	II
SHADE	GLWP02
FLEX BAR CHAIN LENGT	n/a
CABLE TYPE	-

Fixing Bracket MLWB17 | Polished Brass









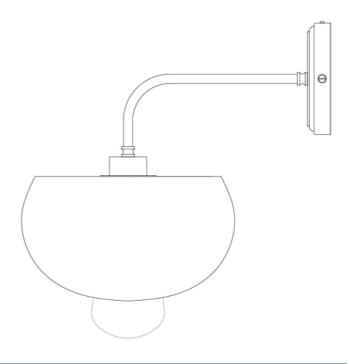


MLBWL012SATBRSCL

Satin Brass








MATERIAL	Brass Glass
HEIGHT	31.5cm 12.4"
WIDTH DIAMETER	28cm 11.02"
LENGTH PROJECTION	29cm 11.42"
WEIGHT	1.35KG 2.98lbs
LAMPHOLDER	E27 x 1
MAX WATTAGE	6.5W x 1
VOLTAGE	220/240v
IP RATING	65
CLASS PROTECTION	II
SHADE	GLWP01
FLEX BAR CHAIN LENGT	n/a
CABLE TYPE	-

Fixing Bracket MLWB17 | Satin Brass









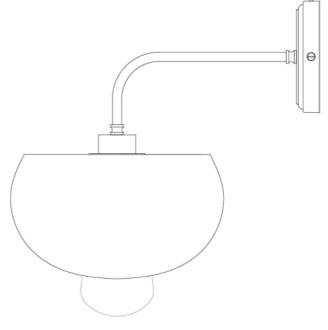


MLBWL012SATBRSOP

Satin Brass







MATERIAL	Brass Glass
HEIGHT	31.5cm 12.4"
WIDTH DIAMETER	28cm 11.02"
LENGTH PROJECTION	29cm 11.42"
WEIGHT	1.35KG 2.98lbs
LAMPHOLDER	E27 x 1
MAX WATTAGE	6.5W x 1
VOLTAGE	220/240v
IP RATING	65
CLASS PROTECTION	II
SHADE	GLWP02
FLEX BAR CHAIN LENGT	n/a
CABLE TYPE	-

Fixing Bracket MLWB17 | Satin Brass

