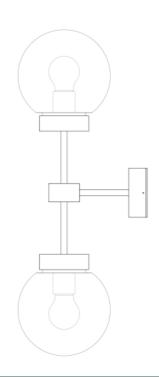


#### **Antique Brass** MLWL393ANTBRSCL





MATERIAL	Brass   Glass
HEIGHT	53cm   20.87"
WIDTH   DIAMETER	15cm   5.91"
LENGTH   PROJECTION	21cm   8.27"
WEIGHT	2.4KG   5.29lbs
LAMPHOLDER	E27 x 2
MAX WATTAGE	40W x 2
VOLTAGE	220/240v
IP RATING	20
CLASS PROTECTION	I
SHADE	GL166 x 2
FLEX   BAR   CHAIN LENGT	n/a
CABLE TYPE	-

Fixing Bracket MLWB13 | Antique Brass







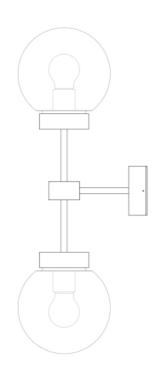




### MLWL393ANTBRSOP

### **Antique Brass**





MATERIAL	Brass   Glass
HEIGHT	53cm   20.87"
WIDTH   DIAMETER	15cm   5.91"
LENGTH   PROJECTION	21cm   8.27"
WEIGHT	2.4KG   5.29lbs
LAMPHOLDER	E27 x 2
MAX WATTAGE	40W x 2
VOLTAGE	220/240v
IP RATING	20
CLASS PROTECTION	ı
SHADE	GL167 x 2
FLEX   BAR   CHAIN LENGT	n/a
CABLE TYPE	

Fixing Bracket MLWB13 | Antique Brass












#### Antique Silver MLWL393ANTSLVCL





MATERIAL	Brass   Glass
HEIGHT	53cm   20.87"
WIDTH   DIAMETER	15cm   5.91"
LENGTH   PROJECTION	21cm   8.27"
WEIGHT	2.4KG   5.29lbs
LAMPHOLDER	E27 x 2
MAX WATTAGE	40W x 2
VOLTAGE	220/240v
IP RATING	20
CLASS PROTECTION	I
SHADE	GL166 x 2
FLEX   BAR   CHAIN LENGT	n/a
CABLE TYPE	-

Fixing Bracket MLWB13 | Antique Silver












#### Antique Silver MLWL393ANTSLVOP





MATERIAL	Brass   Glass
HEIGHT	53cm   20.87"
WIDTH   DIAMETER	15cm   5.91"
LENGTH   PROJECTION	21cm   8.27"
WEIGHT	2.4KG   5.29lbs
LAMPHOLDER	E27 x 2
MAX WATTAGE	40W x 2
VOLTAGE	220/240v
IP RATING	20
CLASS PROTECTION	I
SHADE	GL167 x 2
FLEX   BAR   CHAIN LENGT	n/a
CABLE TYPE	-

Fixing Bracket MLWB13 | Antique Silver












### MLWL393POLBRSCL

### **Polished Brass**





MATERIAL	Brass   Glass
HEIGHT	53cm   20.87"
WIDTH   DIAMETER	15cm   5.91"
LENGTH   PROJECTION	21cm   8.27"
WEIGHT	2.4KG   5.29lbs
LAMPHOLDER	E27 x 2
MAX WATTAGE	40W x 2
VOLTAGE	220/240v
IP RATING	20
CLASS PROTECTION	I
SHADE	GL166 x 2
FLEX   BAR   CHAIN LENGT	n/a
CABLE TYPE	-

Fixing Bracket MLWB13 | Polished Brass












### MLWL393POLBRSOP

### **Polished Brass**





MATERIAL	Brass   Glass
HEIGHT	53cm   20.87"
WIDTH   DIAMETER	15cm   5.91"
LENGTH   PROJECTION	21cm   8.27"
WEIGHT	2.4KG   5.29lbs
LAMPHOLDER	E27 x 2
MAX WATTAGE	40W x 2
VOLTAGE	220/240v
IP RATING	20
CLASS PROTECTION	ı
SHADE	GL167 x 2
FLEX   BAR   CHAIN LENGT	n/a
CABLE TYPE	-

Fixing Bracket MLWB13 | Polished Brass





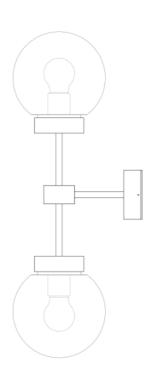






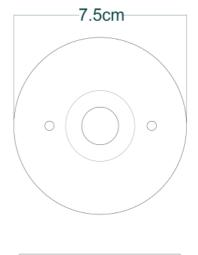
#### MLWL393SATBRSCL Satin Brass





MATERIAL	Brass   Glass
HEIGHT	53cm   20.87"
WIDTH   DIAMETER	15cm   5.91"
LENGTH   PROJECTION	21cm   8.27"
WEIGHT	2.4KG   5.29lbs
LAMPHOLDER	E27 x 2
MAX WATTAGE	40W x 2
VOLTAGE	220/240v
IP RATING	20
CLASS PROTECTION	1
SHADE	GL166 x 2
FLEX   BAR   CHAIN LENGT	n/a
CABLE TYPE	







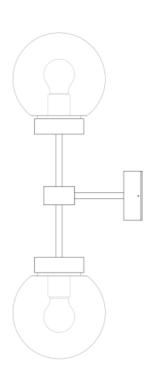






#### MLWL393SATBRSOP Satin Brass





MATERIAL	Brass   Glass
HEIGHT	53cm   20.87"
WIDTH   DIAMETER	15cm   5.91"
LENGTH   PROJECTION	21cm   8.27"
WEIGHT	2.4KG   5.29lbs
LAMPHOLDER	E27 x 2
MAX WATTAGE	40W x 2
VOLTAGE	220/240v
IP RATING	20
CLASS PROTECTION	I
SHADE	GL167 x 2
FLEX   BAR   CHAIN LENGT	n/a
CABLE TYPE	-









