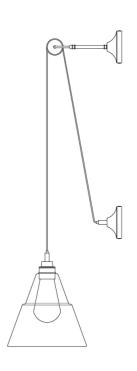


MLBWL105ANTBRSCL

**Antique Brass** 



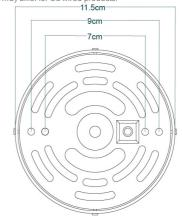




| MATERIAL                  | Brass   Glass                                  |
|---------------------------|--|
| HEIGHT                    | 77-102cm   30.31-40.16"                        |
| WIDTH   DIAMETER          | 17.5cm   6.89"                                 |
| LENGTH   PROJECTION       | 31.5cm   12.4"                                 |
| WEIGHT                    | 2.22KG   4.89lbs                               |
| LAMP HOLDER               | E27 or E26 *                                   |
| MAX WATTAGE               | 6.5W x 2                                       |
| VOLTAGE                   | 220/240v or 110/120v*                          |
| IP RATING                 | 65   |
| CLASS PROTECTION          | П  |
| SHADE CODE                | GL146   GLWP01                                 |
| CABLE   CHAIN   BAR LENGT | n/a  |
| CABLE TYPE                | MLOCA001   2 Core Round   Brown Braid   Rubber |

#### Fixing Bracket MLWB12 | Antique Brass

\* Fixing bracket may differ for UL wired products.









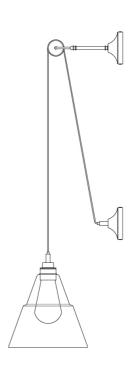


MLBWL105ANTBRSOP

**Antique Brass** 



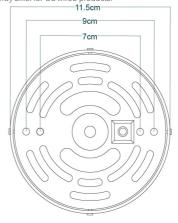




| MATERIAL                  | Brass   Glass                                  |
|---------------------------|--|
| HEIGHT                    | 77-102cm   30.31-40.16"                        |
| WIDTH   DIAMETER          | 17.5cm   6.89''                                |
| LENGTH   PROJECTION       | 31.5cm   12.4"                                 |
| WEIGHT                    | 2.22KG   4.89lbs                               |
| LAMP HOLDER               | E27 or E26 *                                   |
| MAX WATTAGE               | 6.5W x 2                                       |
| VOLTAGE                   | 220/240v or 110/120v *                         |
| IP RATING                 | 65   |
| CLASS PROTECTION          | II   |
| SHADE CODE                | GL146   GLWP02                                 |
| CABLE   CHAIN   BAR LENGT | n/a  |
| CABLE TYPE                | MLOCA001   2 Core Round   Brown Braid   Rubber |

#### Fixing Bracket MLWB12 | Antique Brass

\* Fixing bracket may differ for UL wired products.









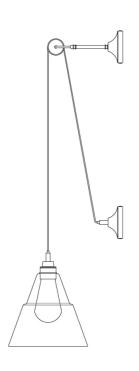


MLBWL105ANTSLVCL

Antique Silver



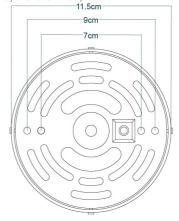




| MATERIAL                  | Brass   Glass                                  |
|---------------------------|--|
| HEIGHT                    | 77-102cm   30.31-40.16"                        |
| WIDTH   DIAMETER          | 17.5cm   6.89"                                 |
| LENGTH   PROJECTION       | 31.5cm   12.4"                                 |
| WEIGHT                    | 2.22KG   4.89lbs                               |
| LAMP HOLDER               | E27 or E26 *                                   |
| MAX WATTAGE               | 6.5W x 2                                       |
| VOLTAGE                   | 220/240v or 110/120v*                          |
| IP RATING                 | 65   |
| CLASS PROTECTION          | II   |
| SHADE CODE                | GL146   GLWP01                                 |
| CABLE   CHAIN   BAR LENGT | n/a  |
| CABLE TYPE                | MLOCA002   2 Core Round   Black Braid   Rubber |

#### Fixing Bracket MLWB12 | Antique Silver

\* Fixing bracket may differ for UL wired products.









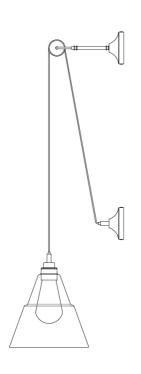


MLBWL105ANTSLVOP

Antique Silver



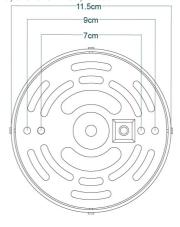




| MATERIAL                  | Brass   Glass                                  |
|---------------------------|--|
| HEIGHT                    | 77-102cm   30.31-40.16"                        |
| WIDTH   DIAMETER          | 17.5cm   6.89''                                |
| LENGTH   PROJECTION       | 31.5cm   12.4"                                 |
| WEIGHT                    | 2.22KG   4.89lbs                               |
| LAMP HOLDER               | E27 or E26 *                                   |
| MAX WATTAGE               | 6.5W x 2                                       |
| VOLTAGE                   | 220/240v or 110/120v *                         |
| IP RATING                 | 65   |
| CLASS PROTECTION          | II   |
| SHADE CODE                | GL146   GLWP02                                 |
| CABLE   CHAIN   BAR LENGT | n/a  |
| CABLE TYPE                | MLOCA002   2 Core Round   Black Braid   Rubber |

#### Fixing Bracket MLWB12 | Antique Silver

\* Fixing bracket may differ for UL wired products.









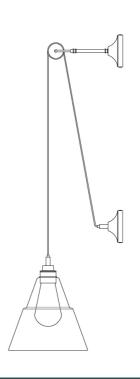


MLBWL105NATBRSCL

**Natural Brass** 



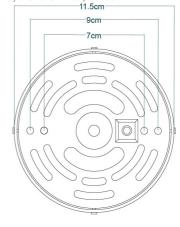




| MATERIAL                  | Brass   Glass                                  |
|---------------------------|--|
| HEIGHT                    | 77-102cm   30.31-40.16"                        |
| WIDTH   DIAMETER          | 17.5cm   6.89"                                 |
| LENGTH   PROJECTION       | 31.5cm   12.4"                                 |
| WEIGHT                    | 2.22KG   4.89lbs                               |
| LAMP HOLDER               | E27 or E26 *                                   |
| MAX WATTAGE               | 6.5W x 2                                       |
| VOLTAGE                   | 220/240v or 110/120v*                          |
| IP RATING                 | 65   |
| CLASS PROTECTION          | II   |
| SHADE CODE                | GL146   GLWP01                                 |
| CABLE   CHAIN   BAR LENGT | n/a  |
| CABLE TYPE                | MLOCA002   2 Core Round   Black Braid   Rubber |

#### Fixing Bracket MLWB12 | Natural Brass

\* Fixing bracket may differ for UL wired products.









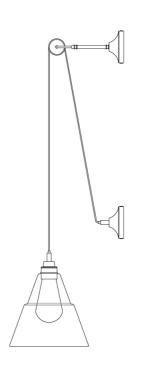


### MLBWL105NATBRSOP

**Natural Brass** 








| MATERIAL                  | Brass   Glass                                  |
|---------------------------|--|
| HEIGHT                    | 77-102cm   30.31-40.16"                        |
| WIDTH   DIAMETER          | 17.5cm   6.89"                                 |
| LENGTH   PROJECTION       | 31.5cm   12.4"                                 |
| WEIGHT                    | 2.22KG   4.89lbs                               |
| LAMP HOLDER               | E27 or E26 *                                   |
| MAX WATTAGE               | 6.5W x 1                                       |
| VOLTAGE                   | 220/240v or 110/120v *                         |
| IP RATING                 | 65   |
| CLASS PROTECTION          | II   |
| SHADE CODE                | GL146   GLWP02                                 |
| CABLE   CHAIN   BAR LENGT | n/a  |
| CABLE TYPE                | MLOCA002   2 Core Round   Black Braid   Rubber |

#### Fixing Bracket MLWB12 | Natural Brass

\* Fixing bracket may differ for UL wired products.









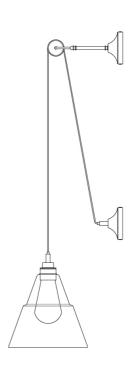


MLBWL105POLBRSCL

**Polished Brass** 



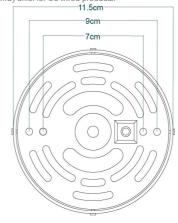




| MATERIAL                  | Brass   Glass                                  |
|---------------------------|--|
| HEIGHT                    | 77-102cm   30.31-40.16"                        |
| WIDTH   DIAMETER          | 17.5cm   6.89"                                 |
| LENGTH   PROJECTION       | 31.5cm   12.4"                                 |
| WEIGHT                    | 2.22KG   4.89lbs                               |
| LAMP HOLDER               | E27 or E26 *                                   |
| MAX WATTAGE               | 6.5W x 1                                       |
| VOLTAGE                   | 220/240v or 110/120v *                         |
| IP RATING                 | 65   |
| CLASS PROTECTION          | II   |
| SHADE CODE                | GL146   GLWP01                                 |
| CABLE   CHAIN   BAR LENGT | n/a  |
| CABLE TYPE                | MLOCA002   2 Core Round   Black Braid   Rubber |

#### Fixing Bracket MLWB12 | Polished Brass

\* Fixing bracket may differ for UL wired products.












### MLBWL105POLBRSOP

**Polished Brass** 



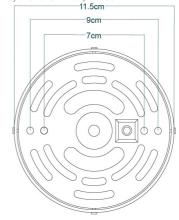




| MATERIAL                  | Brass   Glass                                  |
|---------------------------|--|
| HEIGHT                    | 77-102cm   30.31-40.16"                        |
| WIDTH   DIAMETER          | 17.5cm   6.89"                                 |
| LENGTH   PROJECTION       | 31.5cm   12.4"                                 |
| WEIGHT                    | 2.22KG   4.89lbs                               |
| LAMP HOLDER               | E27 or E26 *                                   |
| MAX WATTAGE               | 6.5W x 1                                       |
| VOLTAGE                   | 220/240v or 110/120v *                         |
| IP RATING                 | 65   |
| CLASS PROTECTION          | П  |
| SHADE CODE                | GL146   GLWP02                                 |
| CABLE   CHAIN   BAR LENGT | n/a  |
| CABLE TYPE                | MLOCA002   2 Core Round   Black Braid   Rubber |

#### Fixing Bracket MLWB12 | Polished Brass

\* Fixing bracket may differ for UL wired products.









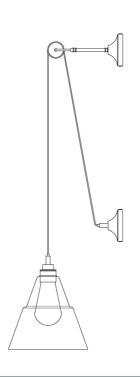


MLBWL105SATBRSCL

Satin Brass



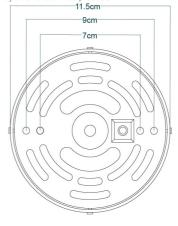




| MATERIAL                  | Brass   Glass                                  |
|---------------------------|--|
| HEIGHT                    | 77-102cm   30.31-40.16"                        |
| WIDTH   DIAMETER          | 17.5cm   6.89"                                 |
| LENGTH   PROJECTION       | 31.5cm   12.4"                                 |
| WEIGHT                    | 2.22KG   4.89lbs                               |
| LAMP HOLDER               | E27 or E26 *                                   |
| MAX WATTAGE               | 6.5W x 1                                       |
| VOLTAGE                   | 220/240v or 110/120v *                         |
| IP RATING                 | 65   |
| CLASS PROTECTION          | II   |
| SHADE CODE                | GL146   GLWP01                                 |
| CABLE   CHAIN   BAR LENGT | n/a  |
| CABLE TYPE                | MLOCA002   2 Core Round   Black Braid   Rubber |

#### Fixing Bracket MLWB12 | Satin Brass

\* Fixing bracket may differ for UL wired products.









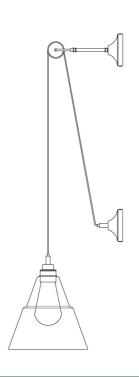


MLBWL105SATBRSOP

Satin Brass







| MATERIAL                  | Brass   Glass                                  |
|---------------------------|--|
| HEIGHT                    | 77-102cm   30.31-40.16"                        |
| WIDTH   DIAMETER          | 17.5cm   6.89"                                 |
| LENGTH   PROJECTION       | 31.5cm   12.4"                                 |
| WEIGHT                    | 2.22KG   4.89lbs                               |
| LAMP HOLDER               | E27 or E26 *                                   |
| MAX WATTAGE               | 6.5W x 1                                       |
| VOLTAGE                   | 220/240v or 110/120v *                         |
| IP RATING                 | 65   |
| CLASS PROTECTION          | II   |
| SHADE CODE                | GL146   GLWP02                                 |
| CABLE   CHAIN   BAR LENGT | n/a  |
| CABLE TYPE                | MLOCA002   2 Core Round   Black Braid   Rubber |

#### Fixing Bracket MLWB12 | Satin Brass

\* Fixing bracket may differ for UL wired products.

