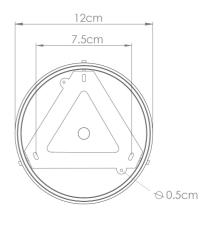


#### MLF338ANTBRSCL **Antique Brass**



| MATERIAL                 | Brass   Glass    |
|--------------------------|------------------|
| HEIGHT                   | 63cm   24.8"     |
| WIDTH   DIAMETER         | 120cm   47.24"   |
| LENGTH   PROJECTION      | 90cm   35.43"    |
| WEIGHT                   | 6.5KG   14.33lbs |
| LAMPHOLDER               | E27 x 8          |
| MAX WATTAGE              | 40W x 8          |
| VOLTAGE                  | 220/240v         |
| IP RATING                | 20               |
| CLASS PROTECTION         | ı                |
| SHADE                    | GL179            |
| FLEX   BAR   CHAIN LENGT | 100cm   40"      |
| CABLE TYPE               | -                |

Fixing Bracket MLWB17 | Antique Brass









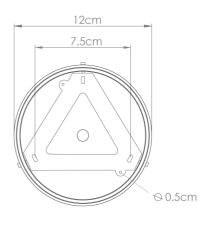


#### MLF338ANTBRSFR **Antique Brass**



| MATERIAL                 | Brass   Glass  |
|--------------------------|----------------|
| HEIGHT                   | 63cm   24.8"   |
| WIDTH   DIAMETER         | 120cm   47.24" |
| LENGTH   PROJECTION      | 90cm   35.43"  |
| WEIGHT                   | 0KG   0lbs     |
| LAMPHOLDER               | E27 x 8        |
| MAX WATTAGE              | 40W x 8        |
| VOLTAGE                  | 220/240v       |
| IP RATING                | 20             |
| CLASS PROTECTION         | ı              |
| SHADE                    | GL180          |
| FLEX   BAR   CHAIN LENGT | 100cm   40"    |
| 04 DL E 77/DE            |                |

Fixing Bracket MLWB17












#### MLF338ANTBRSSM **Antique Brass**



| MATERIAL                 | Brass   Glass  |
|--------------------------|----------------|
| HEIGHT                   | 63cm   24.8"   |
| WIDTH   DIAMETER         | 120cm   47.24" |
| LENGTH   PROJECTION      | 90cm   35.43"  |
| WEIGHT                   | 0KG   0lbs     |
| LAMPHOLDER               | E27 x 8        |
| MAX WATTAGE              | 40W x 8        |
| VOLTAGE                  | 220/240v       |
| IP RATING                | 20             |
| CLASS PROTECTION         | 1              |
| SHADE                    | GL183          |
| FLEX   BAR   CHAIN LENGT | 100cm   40"    |
| 04 DL E 77/DE            |                |

Fixing Bracket MLWB17









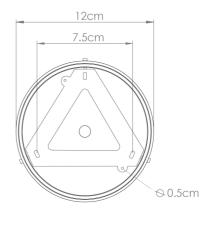


Antique Silver MLF338ANTSLVCL



| MATERIAL                 | Brass   Glass    |
|--------------------------|------------------|
| HEIGHT                   | 63cm   24.8"     |
| WIDTH   DIAMETER         | 120cm   47.24"   |
| LENGTH   PROJECTION      | 90cm   35.43"    |
| WEIGHT                   | 6.5KG   14.33lbs |
| LAMPHOLDER               | E27 x 8          |
| MAX WATTAGE              | 40W x 8          |
| VOLTAGE                  | 220/240v         |
| IP RATING                | 20               |
| CLASS PROTECTION         | ı                |
| SHADE                    | GL179            |
| FLEX   BAR   CHAIN LENGT | 100cm   40"      |
| CABLE TYPE               | -                |

Fixing Bracket MLWB17 | Antique Silver







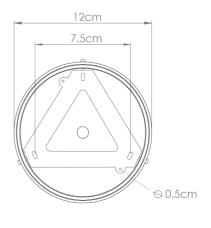


#### Antique Silver MLF338ANTSLVFR



| MATERIAL                 | Brass   Glass  |
|--------------------------|----------------|
| HEIGHT                   | 63cm   24.8"   |
| WIDTH   DIAMETER         | 120cm   47.24" |
| LENGTH   PROJECTION      | 90cm   35.43"  |
| WEIGHT                   | 0KG   0lbs     |
| LAMPHOLDER               | E27 x 8        |
| MAX WATTAGE              | 40W x 8        |
| VOLTAGE                  | 220/240v       |
| IP RATING                | 20             |
| CLASS PROTECTION         | I              |
| SHADE                    | GL180          |
| FLEX   BAR   CHAIN LENGT | 100cm   40"    |
| 04.01.5.77.05            |                |

### Fixing Bracket MLWB17









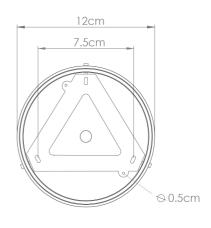


#### Antique Silver MLF338ANTSLVSM



| MATERIAL                 | Brass   Glass  |
|--------------------------|----------------|
| HEIGHT                   | 63cm   24.8"   |
| WIDTH   DIAMETER         | 120cm   47.24" |
| LENGTH   PROJECTION      | 90cm   35.43"  |
| WEIGHT                   | 0KG   0lbs     |
| LAMPHOLDER               | E27 x 8        |
| MAX WATTAGE              | 40W x 8        |
| VOLTAGE                  | 220/240v       |
| IP RATING                | 20             |
| CLASS PROTECTION         | 1              |
| SHADE                    | GL183          |
| FLEX   BAR   CHAIN LENGT | 100cm  40"     |
|                          |                |

Fixing Bracket MLWB17









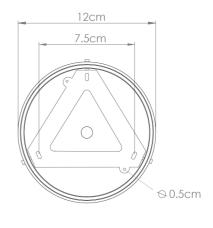


#### MLF338PCMBKCL Matt Black



| MATERIAL                 | Brass   Glass    |
|--------------------------|------------------|
| HEIGHT                   | 63cm   24.8"     |
| WIDTH   DIAMETER         | 120cm   47.24"   |
| LENGTH   PROJECTION      | 90cm   35.43"    |
| WEIGHT                   | 6.5KG   14.33lbs |
| LAMPHOLDER               | E27 x 8          |
| MAX WATTAGE              | 40W x 8          |
| VOLTAGE                  | 220/240v         |
| IP RATING                | 20               |
| CLASS PROTECTION         | I                |
| SHADE                    | GL179            |
| FLEX   BAR   CHAIN LENGT | 100cm   40"      |
| CABLE TYPE               | -                |

Fixing Bracket MLWB17 | Matt Black









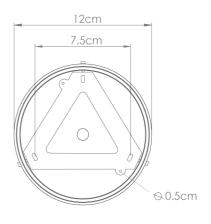


#### MLF338PCMBKFR Matt Black



| MATERIAL                 | Brass   Glass  |
|--------------------------|----------------|
| HEIGHT                   | 63cm   24.8"   |
| WIDTH   DIAMETER         | 120cm   47.24" |
| LENGTH   PROJECTION      | 90cm   35.43"  |
| WEIGHT                   | 0KG   0lbs     |
| LAMPHOLDER               | E27 x 8        |
| MAX WATTAGE              | 40W x 8        |
| VOLTAGE                  | 220/240v       |
| IP RATING                | 20             |
| CLASS PROTECTION         | 1              |
| SHADE                    | GL180          |
| FLEX   BAR   CHAIN LENGT | 100cm   40"    |
|                          |                |

Fixing Bracket MLWB17









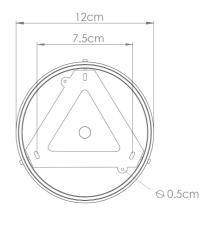


#### MLF338PCMBKSM Matt Black



| MATERIAL                 | Brass   Glass  |
|--------------------------|----------------|
| HEIGHT                   | 63cm   24.8"   |
| WIDTH   DIAMETER         | 120cm   47.24" |
| LENGTH   PROJECTION      | 90cm   35.43"  |
| WEIGHT                   | 0KG   0lbs     |
| LAMPHOLDER               | E27 x 8        |
| MAX WATTAGE              | 40W x 8        |
| VOLTAGE                  | 220/240v       |
| IP RATING                | 20             |
| CLASS PROTECTION         | 1              |
| SHADE                    | GL183          |
| FLEX   BAR   CHAIN LENGT | 100cm   40"    |
| 04 DL E 77/DE            |                |

Fixing Bracket MLWB17



CABLE TYPE







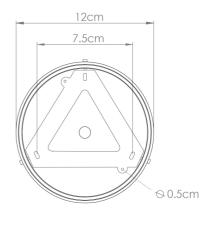
MLF338POLBRSCL

**Polished Brass** 



| MATERIAL                 | Brass   Glass    |
|--------------------------|------------------|
| HEIGHT                   | 63cm   24.8"     |
| WIDTH   DIAMETER         | 120cm   47.24"   |
| LENGTH   PROJECTION      | 90cm   35.43"    |
| WEIGHT                   | 6.5KG   14.33lbs |
| LAMPHOLDER               | E27 x 8          |
| MAX WATTAGE              | 40W x 8          |
| VOLTAGE                  | 220/240v         |
| IP RATING                | 20               |
| CLASS PROTECTION         | I                |
| SHADE                    | GL179            |
| FLEX   BAR   CHAIN LENGT | 100cm   40"      |
| CABLE TYPE               | -                |

Fixing Bracket MLWB17 | Polished Brass









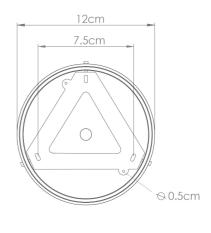


MLF338POLBRSFR **Polished Brass** 



| MATERIAL                 | Brass   Glass  |
|--------------------------|----------------|
| HEIGHT                   | 63cm   24.8"   |
| WIDTH   DIAMETER         | 120cm   47.24" |
| LENGTH   PROJECTION      | 90cm   35.43"  |
| WEIGHT                   | 0KG   0lbs     |
| LAMPHOLDER               | E27 x 8        |
| MAX WATTAGE              | 40W x 8        |
| VOLTAGE                  | 220/240v       |
| IP RATING                | 20             |
| CLASS PROTECTION         | ı              |
| SHADE                    | GL180          |
| FLEX   BAR   CHAIN LENGT | 100cm   40"    |
| 04 DL E 77/DE            |                |

Fixing Bracket MLWB17



CABLE TYPE







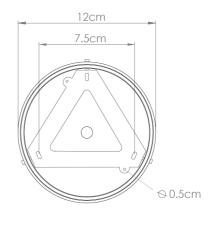
### MLF338POLBRSSM

### **Polished Brass**



| MATERIAL                 | Brass   Glass  |
|--------------------------|----------------|
| HEIGHT                   | 63cm   24.8"   |
| WIDTH   DIAMETER         | 120cm   47.24" |
| LENGTH   PROJECTION      | 90cm   35.43"  |
| WEIGHT                   | 0KG   0lbs     |
| LAMPHOLDER               | E27 x 8        |
| MAX WATTAGE              | 40W x 8        |
| VOLTAGE                  | 220/240v       |
| IP RATING                | 20             |
| CLASS PROTECTION         | I              |
| SHADE                    | GL179          |
| FLEX   BAR   CHAIN LENGT | 100cm   40"    |
| 04.01.5.77.05            |                |

### Fixing Bracket MLWB17



CABLE TYPE








MLF338SATBRSCL Satin Brass



| MATERIAL                 | Brass   Glass    |
|--------------------------|------------------|
| HEIGHT                   | 63cm   24.8"     |
| WIDTH   DIAMETER         | 120cm   47.24"   |
| LENGTH   PROJECTION      | 90cm   35.43"    |
| WEIGHT                   | 6.5KG   14.33lbs |
| LAMPHOLDER               | E27 x 8          |
| MAX WATTAGE              | 40W x 8          |
| VOLTAGE                  | 220/240v         |
| IP RATING                | 20               |
| CLASS PROTECTION         | 1                |
| SHADE                    | GL179            |
| FLEX   BAR   CHAIN LENGT | 100cm   40"      |
| CABLE TYPE               | -                |

Fixing Bracket MLWB17 | Satin Brass









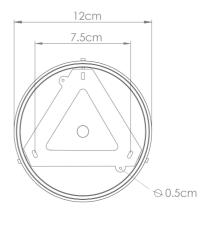


#### MLF338SATBRSFR Satin Brass



| MATERIAL                 | Brass   Glass  |
|--------------------------|----------------|
| HEIGHT                   | 63cm   24.8"   |
| WIDTH   DIAMETER         | 120cm   47.24" |
| LENGTH   PROJECTION      | 90cm   35.43"  |
| WEIGHT                   | 0KG   0lbs     |
| LAMPHOLDER               | E27 x 8        |
| MAX WATTAGE              | 40W x 8        |
| VOLTAGE                  | 220/240v       |
| IP RATING                | 20             |
| CLASS PROTECTION         | 1              |
| SHADE                    | GL180          |
| FLEX   BAR   CHAIN LENGT | 100cm   40"    |
| CARLE TYPE               |                |

Fixing Bracket MLWB17









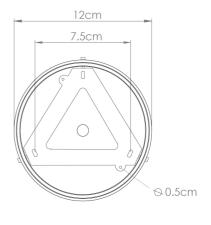


#### MLF338SATBRSSM Satin Brass



| MATERIAL                 | Brass   Glass  |
|--------------------------|----------------|
| HEIGHT                   | 63cm   24.8"   |
| WIDTH   DIAMETER         | 120cm   47.24" |
| LENGTH   PROJECTION      | 90cm   35.43"  |
| WEIGHT                   | 0KG   0lbs     |
| LAMPHOLDER               | E27 x 8        |
| MAX WATTAGE              | 40W x 8        |
| VOLTAGE                  | 220/240v       |
| IP RATING                | 20             |
| CLASS PROTECTION         | 1              |
| SHADE                    | GL179          |
| FLEX   BAR   CHAIN LENGT | 100cm   40"    |
| 04 DL E 77/DE            |                |

Fixing Bracket MLWB17



CABLE TYPE



