

MLP375ANTBRS

**Antique Brass** 

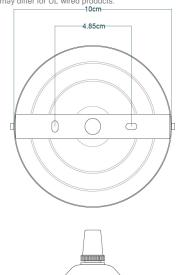


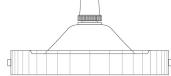


MATERIAL	Brass   Glass
HEIGHT	26cm   10.24"
WIDTH   DIAMETER	20cm   7.87"
LENGTH   PROJECTION	n/a
WEIGHT	0.71KG   1.57lbs
LAMP HOLDER	E27 or E26 *
MAX WATTAGE	40W x 1
VOLTAGE	220/240v or 110/120v *
IP RATING	20
CLASS PROTECTION	ı
SHADE CODE	GL155
CABLE   CHAIN   BAR LENGT	100cm   40"
CABLE TYPE	MLCA002   2 Core Twist   Brown Braid   PVC

## Fixing Bracket MLROSE05GRIP | Antique Brass

\* Fixing bracket may differ for UL wired products.







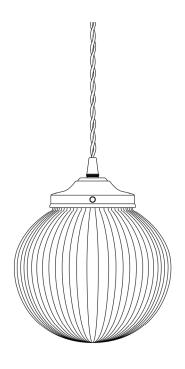




MLP375ANTSLV

Antique Silver

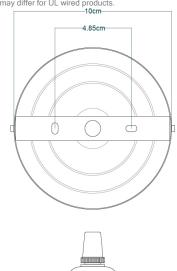


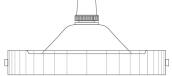


MATERIAL	Brass   Glass
HEIGHT	26cm   10.24"
WIDTH   DIAMETER	20cm   7.87"
LENGTH   PROJECTION	n/a
WEIGHT	0.71KG   1.57lbs
LAMP HOLDER	E27 or E26 *
MAX WATTAGE	40W x 1
VOLTAGE	220/240v or 110/120v *
IP RATING	20
CLASS PROTECTION	I
SHADE CODE	GL155
CABLE   CHAIN   BAR LENGT	100cm   40"
CABLE TYPE	MLCA001   2 Core Twist   Black Braid   PVC

## Fixing Bracket MLROSE05GRIP | Antique Silver

\* Fixing bracket may differ for UL wired products.











MLP375POLBRS

**Polished Brass** 

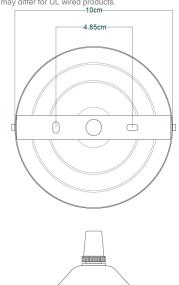




MATERIAL	Brass   Glass
HEIGHT	26cm   10.24"
WIDTH   DIAMETER	20cm   7.87"
LENGTH   PROJECTION	n/a
WEIGHT	0.71KG   1.57lbs
LAMP HOLDER	E27 or E26 *
MAX WATTAGE	40W x 1
VOLTAGE	220/240v or 110/120v *
IP RATING	20
CLASS PROTECTION	I
SHADE CODE	GL155
CABLE   CHAIN   BAR LENGT	100cm   40"
CABLE TYPE	MLCA001   2 Core Twist   Black Braid   PVC

## Fixing Bracket MLROSE05GRIP | Polished Brass

\* Fixing bracket may differ for UL wired products.









MLP375POLCHR

Polished Chrome

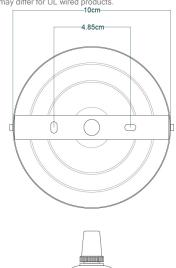


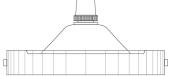


MATERIAL	Brass   Glass
HEIGHT	26cm   10.24"
WIDTH   DIAMETER	20cm   7.87"
LENGTH   PROJECTION	n/a
WEIGHT	0.71KG   1.57lbs
LAMP HOLDER	E27 or E26 *
MAX WATTAGE	40W x 1
VOLTAGE	220/240v or 110/120v *
IP RATING	20
CLASS PROTECTION	ı
SHADE CODE	GL155
CABLE   CHAIN   BAR LENGT	100cm   40"
CABLE TYPE	MLCA001   2 Core Twist   Black Braid   PVC

## Fixing Bracket MLROSE05GRIP | Polished Chrome

\* Fixing bracket may differ for UL wired products.











MLP375SATBRS

Satin Brass

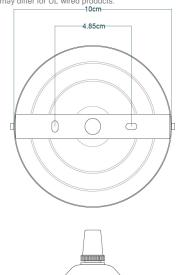




MATERIAL	Brass   Glass
HEIGHT	26cm   10.24"
WIDTH   DIAMETER	20cm   7.87"
LENGTH   PROJECTION	n/a
WEIGHT	0.71KG   1.57lbs
LAMP HOLDER	E27 or E26 *
MAX WATTAGE	40W x 1
VOLTAGE	220/240v or 110/120v *
IP RATING	20
CLASS PROTECTION	I
SHADE CODE	GL155
CABLE   CHAIN   BAR LENGT	100cm   40"
CABLE TYPE	MLCA001   2 Core Twist   Black Braid   PVC

## Fixing Bracket MLROSE05GRIP | Satin Brass

\* Fixing bracket may differ for UL wired products.











#### MLP375SATCHR Satin Chrome





MATERIAL	Brass   Glass
HEIGHT	26cm   10.24"
WIDTH   DIAMETER	20cm   7.87"
LENGTH   PROJECTION	n/a
WEIGHT	0.71KG   1.57lbs
LAMP HOLDER	E27 or E26 *
MAX WATTAGE	40W x 1
VOLTAGE	220/240v or 110/120v *
IP RATING	20
CLASS PROTECTION	I
SHADE CODE	GL155
CABLE   CHAIN   BAR LENGT	100cm   40"
CABLE TYPE	MLCA001   2 Core Twist   Black Braid   PVC

## Fixing Bracket MLROSE05GRIP | Satin Chrome

\* Fixing bracket may differ for UL wired products.

