

MLP366ANTBRS **Antique Brass**



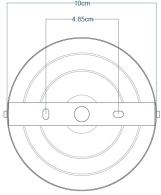


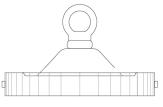
MATERIAL	Brass Steel Glass
HEIGHT	40cm 15.75"
WIDTH DIAMETER	35cm 13.78"
LENGTH PROJECTION	n/a
WEIGHT	2.3KG 5.07lbs
LAMP HOLDER	E27 or E26 *
MAX WATTAGE	60W x 1
VOLTAGE	220/240v or 110/120v *
IP RATING	20
CLASS PROTECTION	1
SHADE CODE	GL137
CABLE CHAIN BAR LENGT	100cm 40"
CABLE TYPE	MLCA007 3 Core Twist Brown Braid PVC

Product Notes:

Fixing Bracket MLROSE05HOOK | Antique Brass

* Fixing bracket may differ for UL wired products.











MLP366ANTSLV Antique Silver



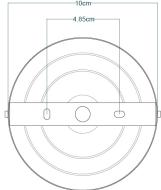


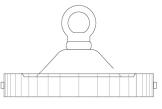
MATERIAL	Brass Steel Glass
HEIGHT	40cm 15.75''
WIDTH DIAMETER	35cm 13.78''
LENGTH PROJECTION	n/a
WEIGHT	2.3KG 5.07lbs
LAMP HOLDER	E27 or E26 *
MAX WATTAGE	60W x 1
VOLTAGE	220/240v or 110/120v *
IP RATING	20
CLASS PROTECTION	1
SHADE CODE	GL137
CABLE CHAIN BAR LENGT	100cm 40"
CABLE TYPE	MLCA020 3 Core Twist Black Braid PVC

Product Notes:

Fixing Bracket MLROSE05HOOK | Antique Silver

* Fixing bracket may differ for UL wired products.











MLP366POLCHR

Polished Chrome



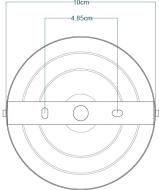


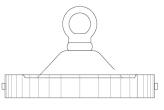
MATERIAL	Brass Steel Glass
HEIGHT	40cm 15.75"
WIDTH DIAMETER	35cm 13.78"
LENGTH PROJECTION	n/a
WEIGHT	2.3KG 5.07lbs
LAMP HOLDER	E27 or E26 *
MAX WATTAGE	60W x 1
VOLTAGE	220/240v or 110/120v *
IP RATING	20
CLASS PROTECTION	1
SHADE CODE	GL137
CABLE CHAIN BAR LENGT	100cm 40"
CABLE TYPE	MLCA020 3 Core Twist Black Braid PVC

Product Notes:

Fixing Bracket MLROSE05HOOK | Polished Chrome

* Fixing bracket may differ for UL wired products.











MLP366SATCHR Satin Chrome





MATERIAL	Brass Steel Glass
HEIGHT	40cm 15.75"
WIDTH DIAMETER	35cm 13.78''
LENGTH PROJECTION	n/a
WEIGHT	2.3KG 5.07lbs
LAMP HOLDER	E27 or E26 *
MAX WATTAGE	60W x 1
VOLTAGE	220/240v or 110/120v *
IP RATING	20
CLASS PROTECTION	1
SHADE CODE	GL137
CABLE CHAIN BAR LENGT	100cm 40"
CABLE TYPE	MLCA020 3 Core Twist Black Braid PVC

Product Notes:

Fixing Bracket MLROSE05HOOK | Satin Chrome

* Fixing bracket may differ for UL wired products.

